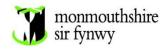
# **Public Document Pack**



Neuadd y Sir Y Rhadyr Brynbuga NP15 1GA County Hall Rhadyr Usk NP15 1GA

Monday, 13 June 2016

# Notice of meeting / Hysbysiad o gyfarfod:

# **Adults Select Committee**

# Tuesday, 21st June, 2016 at 10.00 am, Council Chamber, County Hall, The Rhadyr, Usk, NP15 1GA

Please note a pre meeting will be held 30 minutes before the start of the meeting for members of the committee.

# **AGENDA**

Item No	Item	Pages
1.	Apologies for absence	
2.	Declarations of interest	
3.	To confirm the minutes of the previous meeting	1 - 4
	Special Meeting 17 <sup>th</sup> May 2016.	
4.	Citizens Advice Bureau ~ presentation of the 'Better Advice Better Lives' report on Council Tax and Housing Benefit and the Monmouthshire context.	5 - 8
5.	Budget Monitoring ~ Scrutiny of the Revenue and Capital Outturn report.	9 - 118
6.	Feedback on Member's Seminars - Chief Officers to provide a progress update	
7.	Areas of future Scrutiny - Committee to identify future areas for scrutiny and agree lines of inquiry	
8.	Adults Forward Work Programme	119 - 122
9.	Date and time of next meeting	

# **Paul Matthews**

# MONMOUTHSHIRE COUNTY COUNCIL CYNGOR SIR FYNWY

# THE CONSTITUTION OF THE COMMITTEE IS AS FOLLOWS:

County Councillors: P. Farley

R. Harris

R. Chapman

R. Edwards

M. Hickman

P. Jones

P. Jordan

P. Watts

A. Wintle

D Hill

D Hudson

P White

# **Public Information**

# Access to paper copies of agendas and reports

A copy of this agenda and relevant reports can be made available to members of the public attending a meeting by requesting a copy from Democratic Services on 01633 644219. Please note that we must receive 24 hours notice prior to the meeting in order to provide you with a hard copy of this agenda.

## Watch this meeting online

This meeting can be viewed online either live or following the meeting by visiting <a href="https://www.monmouthshire.gov.uk">www.monmouthshire.gov.uk</a> or by visiting our Youtube page by searching MonmouthshireCC.

#### Welsh Language

The Council welcomes contributions from members of the public through the medium of Welsh or English. We respectfully ask that you provide us with adequate notice to accommodate your needs.

# **Aims and Values of Monmouthshire County Council**

#### **Sustainable and Resilient Communities**

## Outcomes we are working towards

## **Nobody Is Left Behind**

- Older people are able to live their good life
- People have access to appropriate and affordable housing
- People have good access and mobility

### People Are Confident, Capable and Involved

- People's lives are not affected by alcohol and drug misuse
- Families are supported
- People feel safe

#### **Our County Thrives**

- · Business and enterprise
- People have access to practical and flexible learning
- People protect and enhance the environment

# **Our priorities**

- Schools
- Protection of vulnerable people
- Supporting Business and Job Creation
- Maintaining locally accessible services

## **Our Values**

- Openness: we aspire to be open and honest to develop trusting relationships.
- **Fairness:** we aspire to provide fair choice, opportunities and experiences and become an organisation built on mutual respect.
- **Flexibility:** we aspire to be flexible in our thinking and action to become an effective and efficient organisation.
- **Teamwork:** we aspire to work together to share our successes and failures by building on our strengths and supporting one another to achieve our goals.

# Nodau a Gwerthoedd Cyngor Sir Fynwy

## Cymunedau Cynaliadwy a Chryf

## Canlyniadau y gweithiwn i'w cyflawni

#### Neb yn cael ei adael ar ôl

- Gall pobl hŷn fyw bywyd da
- Pobl â mynediad i dai addas a fforddiadwy
- Pobl â mynediad a symudedd da

### Pobl yn hyderus, galluog ac yn cymryd rhan

- Camddefnyddio alcohol a chyffuriau ddim yn effeithio ar fywydau pobl
- Teuluoedd yn cael eu cefnogi
- Pobl yn teimlo'n ddiogel

# Ein sir yn ffynnu

- Busnes a menter
- Pobl â mynediad i ddysgu ymarferol a hyblyg
- · Pobl yn diogelu ac yn cyfoethogi'r amgylchedd

# Ein blaenoriaethau

- Ysgolion
- Diogelu pobl agored i niwed
- Cefnogi busnes a chreu swyddi
- Cynnal gwasanaethau sy'n hygyrch yn lleol

### Ein gwerthoedd

- Bod yn agored: anelwn fod yn agored ac onest i ddatblygu perthnasoedd ymddiriedus
- **Tegwch:** anelwn ddarparu dewis teg, cyfleoedd a phrofiadau a dod yn sefydliad a adeiladwyd ar barch un at y llall.
- **Hyblygrwydd:** anelwn fod yn hyblyg yn ein syniadau a'n gweithredoedd i ddod yn sefydliad effeithlon ac effeithiol.
- **Gwaith tîm:** anelwn gydweithio i rannu ein llwyddiannau a'n methiannau drwy adeiladu ar ein cryfderau a chefnogi ein gilydd i gyflawni ein nodau.



# Agenda Item 3

#### MONMOUTHSHIRE COUNTY COUNCIL

Minutes of the meeting of Adults Select Committee held at County Hall, The Rhadyr, Usk, NP15 1GA on Tuesday, 17th May, 2016 at 10.00 am

**PRESENT:** County Councillor P. Farley (Chairman)

County Councillor R. Harris (Vice Chairman)

County Councillors: R. Chapman, P. Jones and A. Wintle

Co-opted Members: D. Hudson and D. Hill

Also in attendance County Councillor(s):

J. Burrows and V. Smith

## **OFFICERS IN ATTENDANCE:**

Julie Boothroyd Head of Adult Services

Deborah Saunders Carers Information/Support Worker

Kim Sparrey Joint Planning and Commissioning Assistant

Ailsa MacBean Integrated Services Manager Ruth Iles Carer's Assessment Worker

Hazel llett Scrutiny Manager

Paula Harris Democratic Services Officer

#### ALSO IN ATTENDANCE:

Tracey Davies Monmouthshire Carers Project

Miranda Thomason Community Connections Befriending Scheme

Gareth Howells Carers Trust South East Wales

Dennis Knowles Carer

Jane Norville Age Cymru Gwent Gabby Lovell Age Cymru Gwent Joanne Boyer Alzheimers Society

Michelle Boyd HAFL Glenys Wilkes Carer Vivian Jones Carer

#### 1. Election of Chair

We elected County Councillor P. Farley as Chair.

## 2. Election of Vice Chair

We elected County Councillor R. Harris as Vice-Chair.

#### 3. Apologies for absence

We received apologies from Councillors R. Edwards, M. Hickman and P. Jordan.

### 4. Declarations of interest

County Councillor A. Wintle declared a non-prejudicial interest as the Director of Carers Trust South East Wales.

#### MONMOUTHSHIRE COUNTY COUNCIL

# Minutes of the meeting of Adults Select Committee held at County Hall, The Rhadyr, Usk, NP15 1GA on Tuesday, 17th May, 2016 at 10.00 am

## 5. Pre-decision Scrutiny of the Carers Strategy

#### Context:

We received a report from the Joint Planning and Commissioning Assistant and Head of Adult Services to seek the Committee's approval of the Monmouthshire Carers Strategy 2016-2019.

#### **Key Issues:**

## What is the Monmouthshire Carers Strategy?

This Strategy aims to provide and improve preventative and support services offered to carers in Monmouthshire to allow them to continue in their role as a carer; to discontinue that role if that is in their best interests; and to be supported when their role as a carer comes to an end. This will be achieved by improving and providing the services that support carers in line with their needs.

#### **Outcomes for Carers**

The Strategy focuses on achieving improved outcomes for carers, no matter which service they will receive, it also embraces the full range of support available, from the provision of information to intensive respite care.

#### **Outcomes for Service Provision**

The strategy will be used as a monitoring tool for current and future service provision. The strategy has clearly defined 8 themes, identified and agreed by carers, which offer carer focussed outcomes. This document will be used in partnership with carers, service providers (both statutory and third sector) and commissioners as a basis for Service Level Agreements, commissioning services, future ways of providing information and support for carers, and as an evaluation and service design tool. The Carers Strategy Group will use the Carers Strategy document as a self- evaluation tool.

#### **Contributions from Witnesses attending:**

After hearing from the Commissioning Support Officer who explained that this is the third strategy in Monmouthshire for carers which has been produced in collaboration & consultation with carers throughout Monmouth, partner organisations and health and social care professionals.

We heard from the Chief Executive Officer for the Carers Trust S.E. Wales told the committee that from a third sector perspective it has been good to be involved in the strategy from the start.

A Member of the Carers Strategy Group commented that he thought it was very comprehensive and detailed strategy which covered all main areas for carers. He said that as a carer, you did not serve an apprenticeship, nor go to university - you learn on the job. And that as a carer he looked for professional input from the likes of Monmouthshire Council to help him through his day. He said that everyone in the Chamber was a carer as the Council care for him, as a carer, and without the Council's professional support he would not be able to do his job and thanked Monmouthshire County Council. The Chair thanked him for his gracious words.

We heard from another carer who was expecting more of a work plan and expected to see questions such as, when are we going to it by, who are we going to do it with and where are we going to do it? She felt it needed accountability and a timescale.

She also questioned point 5 of the strategy *Work with service providers to redesign respite* care and support that is; Flexible, suitable for the person, of high quality and delivered to those in rural and remote locations. She would like to challenge the word redesign as she felt

#### MONMOUTHSHIRE COUNTY COUNCIL

# Minutes of the meeting of Adults Select Committee held at County Hall, The Rhadyr, Usk, NP15 1GA on Tuesday, 17th May, 2016 at 10.00 am

this was far too limited and would rather it read **redesign and deliver** as carers in Monmouthshire need respite care to be realistic and achievable objective of the strategic plan. Carers need to feel confident that during the next 3 years that Monmouthshire will deliver respite care in homes, day centres, residential and nursing homes throughout the County. The Chair thanked the Carer and applauded her scrutiny, commenting that this was exactly the feedback they needed.

It was commented that carers want to be able to book their respite in advance to allow them to plan for future events (holidays, etc.) and under the current scheme this was possible. But there were fears that in future this would not be possible. We were reassured by The Head of Adult Services that Mardy Park would not be losing respite beds.

Delia Hudson advised the Committee that The Head of Adult Services & team were going to speak to Action 50+ in September to clarify what services will be available in future.

A representative from Befriending Project Monmouthshire commented that carers often suffer after the death of the person they were caring for and can get isolated, lonely and struggle to reintegrate back into the community.

Delia Hudson explained to the Committee that carers were struggling financially and gave examples of carers having to pay for taxis to accompany their cared for to hospital appointments. It was commented on by the Cabinet Member that it was unacceptable that carers had to travel separately, as the carers and cared for travelling together would produce better outcomes.

A Carer commented that she was encouraged by what she'd heard and told the Committee that a friend of hers, who was a carer, neglected her own health to the point that she had passed away, leaving the person she cared for to go into a home.

We discussed how important the role of the G.P. was, and if G.P.s asked carers "Who cares for you?" Education should start with student doctors. The Chair suggested that the Committee invite the Health Board to a future meeting to discuss training.

We were told by a carer how important respite was for the quality of the carer's life, "it gives you time to gather yourself".

It was commented that we have to continue to raise awareness of carers and it was crucial that we did not allow carers to reach crisis point, we cannot be complacent and must keep building on the services we offer. And that responsive care was essential, for when people reach the end of their tether.

### **Member Scrutiny:**

Members reassured the guests in the Chamber that although the 3 year programme seemed like a long time, the programme will be scrutinised on a regular basis via the Adult Select Committee and will not be forgotten about.

A Member asked for a press release to clarify the situation on respite at Mardy Park.

A Member commented that the feedback received during the meeting was essential and helped Members with their scrutiny as they were better placed to make the correct decisions when they were aware of the full picture.

#### MONMOUTHSHIRE COUNTY COUNCIL

# Minutes of the meeting of Adults Select Committee held at County Hall, The Rhadyr, Usk, NP15 1GA on Tuesday, 17th May, 2016 at 10.00 am

# **Committee Conclusion:**

The Chair expressed his gratitude to all in the Chamber who contributed to the meeting and commented it had been the most participative meeting they held to date.

It was agreed that the report was commended to Cabinet with the appreciation that the programme was living, fluid and constantly evolving. It was felt to be important that the Committee received regular updates reporting on any progress.

Three areas stood out as requiring further attention;

Respite Transport Primary Care

But overall it was an excellent piece of work and the Committee thanked all the Officers involved.

The meeting ended at 11.46 am



# **Monmouthshire County Citizens Advice**

# **Better Advice, Better Lives**

Adults Select Committee 21<sup>st</sup> June Usk

#### Introduction

As you are no doubt aware, in 2012, the Government announced plans within Welfare Reform to change the way in which Housing Benefit and Council Tax Benefit were calculated. Staring in April 2013, Housing Benefit would be reduced if you under occupied your home, and every person in the UK would be expected to make a contribution to Council Tax regardless of their benefit entitlement.

The Under Occupancy rules (quickly renamed the "Bedroom Tax") would mean that a claimant in social housing would lose 14% of their Housing Benefit if they were deemed to have one spare bedroom, and 25% if they were deemed to have two or more spare rooms.

For Council Tax Benefit (soon renamed "Council Tax Reduction"), the shortfall would be approximately 10% for people over the state pension age, and 20% for everyone else<sup>1</sup>.

For benefit claimants, this was a horrendous blow to their finances.

# The Project

To counter this, the Welsh Assembly Government financed a project through the existing Better Advice, Better Health (BABH) program run by Citizens Advice.

The Housing Benefit and Council Tax Reduction Project would be delivered through Better Advice, Better Lives (BABL), with the simple aim of encouraging and increasing access to Housing Benefit and Council Tax Reduction throughout Monmouthshire.

With funding of £38,000 per annum, a single project worker was required to cover the whole of Monmouthshire, and help clients with their benefit needs, establishing their entitlements, and assisting them with any benefit issue they may have, such as applications or dispute resolution. I was appointed to the position in June 2012.

It quickly became apparent that due to the cross over between so many welfare benefits, that the project had to widen its scope to cover not just Housing Benefit and Council Tax Reduction, but all other non health related benefits. This eased the pressure on the claimant, and gave colleagues in BABH more opportunity to deal with specific health benefit issues. In addition,

<sup>&</sup>lt;sup>1</sup> In regard to the proposed cuts in Council Tax Reduction, the Welsh Assembly stepped in at the eleventh hour and supplements the shortfalls for residents in Wales, easing the financial burden on clients to come up with the 10-20% proposed shortfalls. While it has continued to do so since 2013, there is no guarantee year on year that this will still happen.

#### Better Advice, Better Lives

the project is perfectly placed to help clients deal with other issues which arise from finances, such as Debt Management.

The project established itself firmly within Monmouthshire, and has gone from strength to strength for the four years it has currently run. We now cover all non health related benefits, including Housing Benefit and Council Tax Reduction, and assists clients with Discretionary Payments.

Day to day we assist clients by establishing their benefit entitlement, checking existing benefit entitlements, resolving disputes in regard to over or under payments of benefit, or delays in payment; notifying of changes in circumstances, helping clients appeal decisions that have gone against them. Having the full weight of Monmouthshire County Citizens Advice behind it, we can also establish if a client has additional problems, such as debt or money management issues, and can assist in these matters as well.

Since the project was set up in 2012, I have seen over 800 new clients, and helped maximize their income by over 1.5 million pounds.

#### The Future

In 2015, the Welsh Assembly Government commissioned a report by ARAD<sup>2</sup> on the BABH project as a whole, to establish if such projects were worth the financial investment. The conclusion of this report was that BABH and its various strands, including this project (BABL) were indeed the best value in terms of service delivery, level of support, and accessibility, and that the project should continue to be funded for 2016-2017, and conceivably beyond.

We expect continued changes in the way the benefits system will be altered over the coming years, especially in relation to Universal Credit<sup>3</sup>, and are preparing for them continually. We will continue to the best of our ability to help our clients overcome the problems they face and minimize the financial hardships they endure.

We are given to understand that Monmouthshire Council currently has a similar project, employing two project workers to deliver Housing Benefit and Council Tax Reduction advice, with an initial funding cost of £100,000pa and a footfall of 100 clients<sup>4</sup>. Bearing in mind that our own project (with just £38,000pa funding and a target footfall of 200 clients) offers not just the same service, but can offer other services such as additional benefit advice, debt management, money management etc, one wonders at the possibility of

\_

 $<sup>^2\</sup> http://gov.wales/statistics-and-research/evaluation-better-advice-better-lives-benefit-take-up-scheme/?lang=en-better-lives-benefit-take-up-scheme/?lang=en-better-lives-benefit-take-up-scheme/?lang=en-better-lives-benefit-take-up-scheme/?lang=en-better-lives-benefit-take-up-scheme/?lang=en-better-lives-benefit-take-up-scheme/?lang=en-better-lives-benefit-take-up-scheme/?lang=en-better-lives-benefit-take-up-scheme/?lang=en-better-lives-benefit-take-up-scheme/?lang=en-better-lives-benefit-take-up-scheme/?lang=en-better-lives-benefit-take-up-scheme/?lang=en-better-lives-benefit-take-up-scheme/?lang=en-better-lives-benefit-take-up-scheme/?lang=en-better-lives-benefit-take-up-scheme/?lang=en-better-lives-benefit-take-up-scheme/?lang=en-benefit-take-up-sch$ 

<sup>&</sup>lt;sup>3</sup> The idea behind Universal Credit was to streamline six existing benefits (including Housing Benefit) into one single payment made directly to the claimant, which would be issued per calendar month as opposed to fortnightly. However, so far the system is not working well, and we are starting to see an increase in clients whose benefits are delayed or underpaid, or clients who simply do not have the budgeting skills to cope over the longer period of time and require budgeting advances.

<sup>&</sup>lt;sup>4</sup> We were informed of this at a meeting in Usk in approx March 2013, where a presentation was given by Monmouthshire Council representatives prior to the merger of Monmouthshire County Citizens Advice.

# Better Advice, Better Lives

amalgamating the projects in some way, maximizing their potential to support the residents of Monmouthshire.

It is certainly an option worth exploring.

End of Report

Darren Williams

Better Advice, Better Lives (BABL) Monmouthshire County Citizens Advice **SUBJECT** 

**REVENUE & CAPITAL MONITORING 2015/16** 

**OUTTURN STATEMENT** 

DIRECTORATE

**Chief Executive's Unit** 

**MEETING** 

**Adults Select Committee** 

DATE

21<sup>st</sup> June 2016

**DIVISIONS/** 

**All Authority** 

**WARD AFFECTED** 

## **PURPOSE**

The purpose of this report is to provide Members with information on the forecast revenue outturn position of the Authority at the end of reporting period 4 which represents the financial outturn position for the 2015/16 financial year.

1.2 This report will also be considered by Select Committees as part of their responsibility to,

- assess whether effective budget monitoring is taking place,
- monitor the extent to which budgets are spent in accordance with agreed budget and policy framework,
- challenge the reasonableness of projected over or underspends, and
- monitor the achievement of predicted efficiency gains or progress in relation to savings proposals.

## 2. RECOMMENDATIONS PROPOSED TO CABINET

- 2.1 That Members consider a net revenue outturn underspend of £676,000, an improvement of £878,000 on quarter 3 outturn predictions.
- 2.2 Members consider a capital outturn spend of £18.3m against a revised budget of £18.8million, after proposed slippage of £43.7 million, resulting in a net underspend of £508k, of which circa £433k is available for recycling onto other projects/priorities which it is recommended will be held pending review of the additional pressures identified in paragraph 3.6.3.

- 2.3 Consider and approve the £43.7m capital slippage recommended, paying attention to those schemes included in paragraph 3.5.4 where slippage has been requested by the service manager but is not being recommended to slip (£170k), and notes the significant level of slippage required at outturn not manifest earlier in the year highlighting a concern in managers capital forecasting going forward.
- 2.4 Considers the use of reserves proposed and notes the significant decline on earmarked reserve levels at end of 2015-16 and the likely indication at end of 2016-17.
- 2.5 Approves the reallocation of reserve balances, as per paragraph 3.9.5 following the actuarial review of the insurance reserve and review of other small reserve balances, in order to address reserve pressures and the apportionment of general underspend in supplementing reserve levels as follows:
  - £1,037 million to Redundancy and Pensions reserve
  - £419k to IT reserves
  - £350k to Invest to Redesign reserve
- 2.6 Approves the use of the Invest to Redesign reserve during 2016-17 totalling £30,835 as MCC's additional contribution to enable the work on the City Deal initiative to continue.

# 3. MONITORING ANALYSIS

# 3.1 **Revenue Position**

3.1.1 Revenue budget monitoring information for each directorate's directly managed budgets is provided together with information on corporate areas.

# 3.1.2 Responsible Financial Officer's Summary of Overall Position Period 4 : Final outturn

Table 1: Council Fund 2015/16 Outturn Forecast Summary Statement at Period 4 ( Month 12 )	Actuals at Outturn £'000	Revised Annual Budget @ Outturn £'000	Over/ (Under) Spend @ Outturn £'000	Variance Over/ (Under) Outturn to Month 9 £'000	Forecast Over/ (Under) Spend @ Month 9 £'000	Forecast Over/ (Under) Spend @ Month 6 £'000	Forecast Over/ (Under) Spend @ Month 2 £'000
Social Care & Health	39,530	38,247	1,283	55	1,228	1,101	519
Children & Young People	51,265	51,351	(86)	(226)	140	197	274
Enterprise	10,070	10,140	(70)	(92)	22	601	338
perations	15,818	16,216	(398)	(238)	(160)	339	634
hief Executives Unit	6,634	7,001	(367)	(175)	(192)	(31)	(120)
Corporate Costs & Levies	18,020	18,215	(195)	(95)	(100)	(61)	63
Net Cost of Services	141,337	141,171	166	(771)	938	2,146	1,708
Attributable Costs – Fixed Asset Disposal	138	233	(95)	(13)	(82)	(51)	0
Interest & Investment Income / losses	(165)	(51)	(114)	(65)	(49)	(33)	(30)
Interest Payable & Similar Charges	3,295	3,663	(368)	19	(387)	(382)	(202)
Charges Required Under Regulation	5,566	5,806	(240)	1	(241)	30	74
Contributions to Reserves	389	95	294	299	(5)	0	0
Contributions from Reserves	(2,031)	(2,773)	742	(169)	911	108	(90)

	(676)	0	(676)	(878)	162	1,066	867
Budgeted -∞ntribution from Pouncil Fund	0	(40)	40	0	0	0	0
a O				_			
Net Council Fund (Surplus) / Deficit	(676)	40	(716)	(878)	162	1,066	867
Council Tax Benefits Support	5,906	6,097	(191)	(19)	(172)	(152)	(93)
Council Tax	(61,003)	(60,094)	(909)	(159)	(750)	(600)	(500)
Non-Domestic Rates	(26,737)	(26,737)	0	0	0	0	0
General Government Grants	(67,642)	(67,642)	0	0	0	0	0
Amounts to be met from Government Grants and Local Taxation	148,800	148,416	384	(700)	1,084	1,818	1,460
Capital Expenditure financed from reserves	272	272	0	0	0	0	0

- 3.1.3 The bottom line underspend situation of £676k requires further analysis to understand the underlying net cost of services position which is artificially benefitted by a reduced draw on reserves, and compromised by net redundancy costs not funded by reserves that the services have had to accommodate, as these wouldn't normally be budgeted transactions.
- 3.1.4 The net cost of services overspend position of £166k reported above includes £702k of reserve funded projects which are now going to be deferred to 2016/17, and also a net £209k additional contributions to reserves which were unbudgeted. Whilst this has no effect on the outturn position overall, it artificially improves the net cost of services by this amount and for transparency taking this into account results in an overspend of circa £1.077m. This is still a good result for services considering the financial challenges that have been absorbed in relation to a £1.4 million overspend in Social Care Children's Services, accommodating £717k in redundancy costs as well as making ad hoc saving to compensate for mandate pressures that were unachievable or delayed (in para 3.3 below) of £537k. However the need to make such considerable ad hoc savings per annum will continue to introduce an unhelpful volatility to service budget monitoring, and compromise .robust and sustainable service re-engineering

3.1.5 The analysis in the table below takes the "simple" outturn for services and adjusts for the level of redundancy costs incurred by Directorates this year, includes the effect of replenishment to reserves that are accounted for within Appropriations rather than service Directorates and adjusts for budgeted expenditure to be funded from reserves where costs have not been incurred during 2015-16 and instead a request has been received to transfer such spending to 2016-17, that have the effect of introducing artificial underspends.

Directorate Cost	Reported Outturn Variance	Redundancy costs (excl schools) absorbed by Directorates unbudgeted for	Unbudgeted Contributions to Reserves recorded in Appropriations	Reserve funded expenditure requested deferred	Revised Services Outturn
Social Care & health	1,283	(11)		48	1,320
Children and young people	(86)	(43)	104	49	24
Enterprise	(70)	(562)	63	586	17
Operations	(398)	(76)			(474)
Chief Executives	(367)	(25)	42	19	(331)
Corporate Costs & levies	(195)				(195)
Net Cost of Services	166	(717)	209	702	361

3.1.6 Given the financial challenges that will continue to face the Authority for the foreseeable future, Chief Officers continue to be tasked with ensuring that services live within the budgets and savings targets set for the current financial year and deliver on the periodic recovery plan agreed by Cabinet.

# 3.1.7 Slippage on Reserve funded projects

The following table indicates the extent of budgeted reserve funding utilised by Directorates and that element of approved expenditure they request to be deferred. These include,

Directorate	Project	Reserve Source	Reserve funding utilised in 2015-16	Reserve funding deferred to 2016-17
Enterprise	Superfast Broadband facilitation	IT transformation	73,200	0
	Centre of Innovation funding Funding was £130k no longer required , compensates for £110k Circuit of Wales expenditure	Invest to Redesign/Priority Investment	110,500	0
	Reserve funding to facilitate 14- 15 mandates	Invest to Redesign	0	49,000
	Eisteddfod	Priority Investment	72,700	372,300
	Local development plan	Priority Investment	0	100,000
	HR restructure	Invest to Redesign	22,500	0
	Innovation and marketing assistance to deliver mandates	Invest to Redesign	51,300	13,700
	Informing the future of Cultural services	Invest to Redesign	24,000	0
	City Deal Contribution	Priority Investment	30,300	
	CMC2 shortfall 14-15	Priority Investment	140,000	
	Alternate Deliver model consideration		9,300	50,700
	Museums Acquisitions	Museum acquisitions	3,000	
Sub Total Enterprise			536,800	585,700
Social Care & Health	Service Transformation Adult Social Care	Invest to Redesign	111,900	48,200
	Children's Services Temporary Staff	Priority Investment	153,300	
	Youth Offending Team Partnership	Trading Account	57,200	
Sub Total Social Care	·		322,400	48,200

Children & Young People	Innovation and marketing assistance to deliver mandates	Invest to Redesign	10,600	49,400
	CYP development fund	Priority Investment	273,400	
	Restorative Approaches	Priority Investment	61,000	
	Raising Education standards	Priority Investment	56,000	
Sub Total Children & Young People			401,000	49,400
Sub Total Operations	Bus lease repayments	Grass Routes	25,900	0
		Buses		
Chief Executives	Council Tax Recovery	Invest to Redesign	28,800	0
	Innovation and marketing assistance to deliver mandates	Invest to Redesign	66,200	18,800
	Reserve funding to facilitate 14- 15 mandates	Invest to Redesign	13,000	0
	NNDR hardship case	Priority Investment	18,750	
Sub Total Chief Executive's			126,750	18,800
Sub Total Corporate	Redundancy Strain Costs	Redundancy & pension	325,400	0
Appropriations	Fixed asset disposal	Capital receipts generation reserve	138,000	95,400
	Vehicle leasing	Invest to Save Advances	69,300	
	Prudentially borrowed vehicle repayments	Invest to Redesign	0	0
Sub Total Appropriations			207,300	95,400
Total			1,945,550	797,500

# 3.1.8 Redundancy costs

In support of the summary table redundancy column included in para 3.1.5 above, the following provides greater detail for members of the redundancy costs incurred by Sections during the year.

Directorate	Service	Redundancy Costs 2015- 16
Enterprise	Ctratagia Managamant	05 270
Enterprise	Strategic Management	85,279
	Strategic Property	17,136
	Community Hubs	289,709
	Community Education	96,317
	Leisure	18,081
	Markets	24,519
	Whole Place	31,392
	Sub total	562,443
Operations	Transport	9,131
- p	Building Cleaning	1,091
	Resources	7,271
	Grounds	54,154
	Highways	3,978
	Sub total	75,625
Social Care & Health	Cupporting Doople	1.022
Social Care & Health	Supporting People	1,932
	My Day	8,783
	Sub total	10,715
Chief Executives	Revenues	24,918
Sub total		716,647
Children & Young People	Schools	465,728
Total		1,085,241

3.1.9 When managers initially highlight the re-engineering of services, there is often a potential for redundancy payments, but it is not possible to quantify the extent of these costs without prejudicing the outcome of the interview process or the success of redeployment. A second report is required to quantify these costs prior to being incurred for member approval. Ignoring the schools aspect which is either funded by the CYP revenue budget, or proportionate

schools contribution, it is commonplace for managers to make requests for reserve funding to afford redundancy costs caveated on services looking to afford such costs in the first instance. Given the revenue account's net underspend, it is not necessary to utilise reserves to afford such costs in 2015-16, which is a fantastic and welcome achievement by services.

# 3.1.10 A summary of main pressures and under spends within the Net Cost of Services Directorates are presented here:

Directorate / Service area	Outturn Position exclusive of savings not achieved £'000	Targeted 2015-16 Savings not realised £'000	Outturn Position net of savings not realised £'000	Movement since Period 3 Red= Adverse (Green) = Favourable	Headline Comment
Social Care & Health (SCH)					
ADULT SERVICES					
Severn View DC & My Day DC	(35)	0	(35)	(12)	Underspend due to low Superannuation take up, manager temporarily reduced to a three day week
Mardy Park Behabilitation Unit	(10)	0	(10)	(12)	Section 33 income increased throughout the year
-Mardy Park CO	74	0	74	14	Due to low level of income as a result of falling long term clients. A recently approved transformation model will look to readdress this position in 2016-17.
Severn View Residential	112	0	112	19	Overspend mainly in salaries & wages due to sickness cover and backfilling of posts due to ICF schemes. Supplies & Services budget also overspent by £27k.
Direct Care	(110)	0	(110)	(39)	Reflects increased income from client referrals and Management vacancy
Transition Co- operative	(24)	0	(24)	0	Relates to income from staff seconded to an external agency.
Adult Services Man/Support	(124)	0	(124)	(21)	Current Disabilities team manager vacancy plus ICF grant meeting costs of the Direct Care team manager.
Other Adult Services	(8)	0	(8)	(18)	See Appendix 6
CHILDREN SERVICES					
Fostering Allowances and Payments For Skills	150	0	150	6	Reflects financial support to the current number and age mix of children in foster care and skills payments to carers with SGO's
Younger People's Accommodation	(72)	0	(72)	(6)	This budget is prone to volatility and since month 9 further work has been undertaken to control costs.

Directorate / Service area	Outturn Position exclusive of savings not achieved £'000	Targeted 2015-16 Savings not realised £'000	Outturn Position net of savings not realised £'000	Movement since Period 3 Red= Adverse (Green) = Favourable	Headline Comment
Ty'r Enfys	(52)	0	(52)	0	This facility with now remain closed for the entire year.
Counsel Costs	111	0	111	93	Increased legal costs in regard to Solicitor / Barrister fees not expected to crystallise within 2015-16 at M9
Therapeutic Service	(26)	0	(26)	2	Under spend due to vacant Play Therapist post being filled on a part time basis from 07/09/15
External Placements – LAC	1,038	0	1,038	(56)	Outturn activity resulted in 71 placements compared to 70 at month 9. We are seeing a full year effect of placements that only entered the system in the latter part of last year.
External Placement - Non-LAC	(96)	0	(96)	0	This cost centre is generally used to fund the over spend within S026 – External Placements LAC.
GWICES (Gwent Wide Integrated Community Equip	(24)	0	(24)	(2)	Based on the costs associated with the GWICES costs incurred from the hosts -Torfaen
Other Children's Services –appendix 6	(10)	0	(10)	(8)	See Appendix 6 Children's Services
SCYP - Placement & Support Team	150	0	150	28	Over spend due to use of agency staff, contact and assessment costs and home to school transport. More recently this budget has funded building work to create in house contact centres.
Children Services Safeguarding Unit	(32)	0	(32)	(5)	Under spend relates to a vacant part time Independent Reviewing Officer post not expected to be filled until 2016/17.
SCYP - Supporting Children & Young People Team	250	0	250	17	Overspend relates to the employment of 7 agency workers to cover staff sickness and capacity issues and a 77% increase in transport costs since last year.
Disabled Children	84	0	84	(7)	Large part of overspend relates to the continued use of agency staff to cover sickness and the employment of a Student Placement Social Worker, improved since M9.
FRS – Family Support Team	(8)	0	(8)	(50)	This budget is currently employing the services of social workers to cover for various staff absences.
Bus Cases / Temp Funding - Cabinet 06/05/15	(45)	0	(45)	22	Underspend relates to delayed appointment to social worker posts connected with approved business cases

Directorate / Service area	Outturn Position exclusive of savings not achieved £'000	Targeted 2015-16 Savings not realised £'000	Outturn Position net of savings not realised £'000	Movement since Period 3 Red= Adverse (Green) = Favourable	Headline Comment
Other Children's Services	12	0	12	32	See Appendix 6
COMMUNITY CARE					
Aids for Daily Living	44	0	44	22	Based on GWICES report received from the host Torfaen CBC
Adult Transformation	(48)	0	(48)	(56)	Head of Service to make formal reserve slippage request to take underspend into 2016-17 to close off the scheme in June.
Other Community Care / Adult teams Page 20	287	n/a	287	274	Chepstow area of the county has suffered from a low framework provider take up of domiciliary care packages resulting in more costly providers being used. Residential numbers have increased in the year with a lack of in house provision in this area. See appendix 6 for detailed explanation on adult care teams. The overspend in this area needs to be read collectively with the underspend to "contingency in the line below.
Contingency	(242)	0	(242)	(242)	To plan for the £1.2m budget mandate saving for Practice Changes, budgets were moved from teams into this cost centre to accelerate developments ready for 2016/17
Frailty	(62)	0	(62)	(62)	Reflects the deferment of the loan repayment until 2016/17
Other Com Care	1	0	1	12	See appendix 6
COMMISSIONING					
Drybridge Gardens	(22)	0	(22)	(9)	Vacancy at unit has led to underspend
Commissioning Strategy	(42)	0	(42)	(26)	Reduction in Contract and Diesel costs for Minibuses
Other Commissioning	4	0	4	20	See appendix 6
PARTNERSHIP	57	0	57	57	Overspend will be funded from the specific Youth Offending Service reserve
RESOURCES	(16)	0	(16)	(18)	See appendix 6
Total SCH at Outturn	1,284	0	1,284	56	Total SCH Outturn at 2015-16 financial year end

Directorate / Service area	Outturn Position exclusive of savings not achieved £'000	Targeted 2015-16 Savings not realised £'000	Outturn Position net of savings not realised £'000	Movement since Period 3 Red= Adverse (Green) = Favourable	Headline Comment
Children & Young People (CYP)					
ISB	129	0	129	14	Additional costs of protection at schools and additional professional fees for legal services
Service Level Agreement	(159)	0	(159)	(149)	Savings in Maternity, Premature Retirement and Supply Compensation
Management U O inancial	50	n/a	50	26	Professional fees relating to schools moved to ISB and additional recovery board costs
minancial Management Services	36	n/a	36	6	vacancy has been temporarily filled earlier than previously anticipated
Support Services	20	n/a	20	11	Additional Health & Safety assessment costs for pupils
Additional Learning needs	(320)	n/a	(320)	(168)	Additional savings of £140k for out of county placements and an increased level in recoupment income of £68k. These were not known at month 9, due to the decision of a tribunal and the de-statementing of a pupil. In addition, more pupils were admitted to Mounton House, therefore increasing the recoupment income.
ALN Management	42	0	42	42	Cost of redundancy which maybe met from reserves
Community Education Youth General	0	116	116	5	Funding from Torfaen Training has since reduced in 15-16, however the ESF grant will now start in 2016-17. The departmental recovery plan anticipated a further £60,000 in grant income, notification has been received that this has been delayed until 2016-17 financial year.

Directorate / Service area	Outturn Position exclusive of savings not achieved £'000	Targeted 2015-16 Savings not realised £'000	Outturn Position net of savings not realised £'000	Movement since Period 3 Red= Adverse (Green) = Favourable	Headline Comment
Other CYP	0	n/a	0	(13)	See Appendix 7
Total CYP at Outturn	(202)	116	(86)	(226)	Total CYP Outturn at 2015-16 financial year end

Enterprise (ENT)					
Sustainability	65	18	83	(15)	Sections' inability to achieve the expected full income targets. Though increased income from PV schemes
Strategic Property  Management	(65)	0	(65)	(15)	Under spend relates partly to a staff vacancy, and a reduction in budgeted professional fee's.
emeteries	(76)	n/a	(76)	0	Increase in budgeted income during the financial year along with lower than anticipated expenditure,
Sounty Farms Unit	(16)	n/a	(16)	(1)	Due to a reduction is expected maintenance along with higher than anticipated income.
Markets	105	28	133	(5)	Overspend on employee costs due to delayed implementation of restructure along with unbudgeted overtime. The alternative delivery plan of reducing maintenance work has produced some savings
Community Education	147	0	147	(31)	£50,262 relates to one off redundancy costs which the section requests reserve funding. The remaining £40,000 due to the reduction in franchise income. Educational leisure course income has increased during the final 3 months of the year
Community Hubs	255	125	380	(6)	due to £328k one off redundancy costs which have already been incurred at month 9 and £58k of redundancy costs which will be incurred by year end, Slight reduction since M9 due to savings on restructure
Eisteddfod	(502)	0	(502)	(72)	This year's spend is £73k but there is still uncertainty around the final costs with the remaining £372k needing to be rolled forward into 16-17 as the agreed project runs over two financial years. At present Community fund raising totals circa £130k, which avoids an equivalent underwriting from reserves.
Homelessness	(52)	0	(52)	(7)	Funding of the Financial Inclusion Officer coming from the Implementing the Housing Act Grant £28,000 and a reduction

Directorate / Service area	Outturn Position exclusive of savings not achieved £'000	Targeted 2015-16 Savings not realised £'000	Outturn Position net of savings not realised £'000	Movement since Period 3 Red= Adverse (Green) = Favourable	Headline Comment
					in expenditure against B&B accommodation offset by bad debt write offs since M6 Also £7k saving on professional fees
Renovation Grants	5	0	5	(12)	Overspend relates to unbudgeted overheads on DFG grant income
Lodgings Scheme	(96)	0	(96)	(55)	The under spend is due to occupancy levels being at a high level than predicted/budgeted therefore increasing the amount of rental income and HB benefit.
Spend to Save	(29)	0	(29)	(2)	Saving due to unexpected one-off grant funding
Whole Place	(17)	n/a	(17)	3	Increased event costs since M9
People Services, Unovation & Business	(77)	0	(77)	123	This is mainly the effect of underspends in the Innovation services compensating for overspends in Business Growth and Enterprise, People Services and IT.
Seneral Overheads	(22)	100	78	(35)	The 100k savings that were to be achieved through in-house software development and the sale of products will not occur. This formed part of the departmental recovery plan set at month 6 and it is currently anticipated that none of these savings will be achieved. Movement due to staff savings since M9.
Development Plans, Mgmt and Business Control	(221)	0	(221)	(71)	LDP savings as scheme not implemented in 2015-16 and savings on Professional fees not manifest at M9
Cultural Services, incl. Museums & Shirehall,	168	30	198	163	117k relates to a service assumption to treat significant adhoc expense (replacement of vehicles and equipment) as part of simple trading deficit, when instead that reserve funding should have been subject to a formal request of Members. The museums section overspend relates to 10k green screen savings that couldn't be achieved and 20k conservation income that couldn't be achieved.
Leisure Services	12	30	42	2	20k over spend from Children's Services. 30k relates to a learning Co-ordinator post that is not grant funded anymore, 15k 3G pitch income issues with the lighting and electricity supply. The £35,000 saving built into the departmental

Directorate / Service area	Outturn Position exclusive of savings not achieved £'000	Targeted 2015-16 Savings not realised £'000	Outturn Position net of savings not realised £'000	Movement since Period 3 Red= Adverse (Green) = Favourable	Headline Comment
					recovery plan from increased income has not materialised see Appendix 8 for further detailed comments
Tourism, Caldicot Castle & Country Parks	83	15	98	(46)	Most significantly caused by continuing net overspend at Caldicot castle, which has struggled for last 2 years to reconcile activity with budget. Situation compromised still further by separate managers at Old Station and Castle, where service budget presumes a sharing/halving of such resource costs. TIC costs affected by a need to "double man" facility due to threatening and abusive behaviour from a member of the public which has contributed to the total overspend, a cost situation improved by the closure of facilities during winter months.
Ther Enterprise	(82)	0	(82)	(10)	See Appendix 8
Ootal ENT at Outturn	(415)	346	(69)	(92)	Total ENT Outturn at 2015-16 financial year end

ge 24

Directorate / Service area	Outturn Position exclusive of savings not achieved £'000	Targeted 2015-16 Savings not realised £'000	Outturn Position net of savings not realised £'000	Movement since Period 3 Red= Adverse (Green) = Favourable	Headline Comment
Operations (OPS)					
Transport Policy	(67)	0	(67)	(48)	Increase in income due to favourable winter weather conditions
Green Car Scheme	(12)	0	(12)	(12)	The scheme has produced an under spend due to the increased uptake in staff joining the scheme.
Highways	(405)	50	(355)	(46)	SWTRA and Mechanical infrastructure has underspent by £301,000, an improvement of £51,000 from Month 9. Income activity shows that our Annual Activity programme came in as expected but we had an increase in the last 3 months of the year in Task order and Emergency response work. These are both reactive functions and are difficult to predict and is the reason for the variance from M9.

Directorate / Service area	Outturn Position exclusive of savings not achieved £'000	Targeted 2015-16 Savings not realised £'000	Outturn Position net of savings not realised £'000	Movement since Period 3 Red= Adverse (Green) = Favourable	Headline Comment
Public Transport Subsidy LTSG Grant	59	0	59	22	Un-budgeted staff costs, mainly on salaries and overtime and an increase in transport costs.
Public Transport Subsidy Grant	(39)	0	(39)	5	Administering the Bus Services Support Grant is claimable against the grant £50,000, this has been offset by small over spend on vehicle and transport costs of £11,000 at Outturn.
Home To School Transport  Page	201	0	201	(133)	Similar to Caldicot Castle above, the net budget for these services presumes historic savings endorsed by Council that have not been made, in particular the assumed ALN transport savings have proven unachievable, budgeted increased income levels were not made whilst at the same time corporate budget decisions regarding reductions in overtime costs were imposed. However, the variance from month 9 is due to an increase in forecast private hire income, a decrease in fuel costs and additional income from the collaborative arrangement with NCC on an integrated Transport Unit. This situation has been addressed in setting the 2016-17 budget.
School Transport – External	(112)	0	(112)	(20)	The under spend is due to a saving from a vacant post £9,000 and reductions in transportation costs due to pupils moving and savings made from the retender of some contracts £104,000. The variance from month 9 is due to the value of retendered contracts not being known at month 9.
Special Educational Needs	(61)	0	(61)	(29)	Vacant post £11,000 and reductions in transportation costs and season tickets £21,000 and some retendered contracts.
Passenger transport	63	0	63	72	The over spend primarily relates to overtime.
Procurement	(102)	0	(102)	(102)	Saving due to not needing to fund joint procurement venture
Schools Catering	24	n/a	24	(18)	Variance from month 9 due to increased school meals income, meal number have continued to increase in the last qtr. above expectations leading to an improved outturn position
Resources	213	n/a	213	93	Forecasted deficit position is due to a reduction in income as a result of a shortfall in capital fees.
Accommodation	(125)	n/a	(125)	34	Underspend due to a continued reduction in premises and supplies and services costs on all accommodation though reduced from M9
Grounds Maintenance	(54)	0	(54)	(44)	Variance from month 9 relates to lower than predicted reactive maintenance costs. This partly relates to a reduction on non-

Directorate / Service area	Outturn Position exclusive of savings not achieved £'000	Targeted 2015-16 Savings not realised £'000	Outturn Position net of savings not realised £'000	Movement since Period 3 Red= Adverse (Green) = Favourable	Headline Comment
					essential unnecessary expenditure being incurred along with the profile of expenditure being higher during winter months this winter was particularly mild resulting in reduced costs.
Refuse & Cleansing Operations	(35)	25	(10)	(10)	pressures of the budget mandates are still real, however have been mitigated by a reduction in fuel costs (£80k benefit from budget) and a reduction in Superannuation as about 20 staff have opted out of the Council provided pension (£96k). Managers are to engage with staff to ensure that their decision to opt out of the pension is what they want to do, so this may not be a recurring saving. All of the £30k listed in the departmental recovery plan is expected to be found by year end.
AG Training  O	39	0	39	(7)	Has seen demand fall due to both increasing competition from other training providers and Council's facing major budget pressures only undertaking mandatory training.
Prounds Operational Management	(68)	0	(68)	6	Grounds operational management savings
Other Operations	9	0	9	0	See Appendix 9
Total OPS at Outturn	(472)	75	(397)	(237)	Total OPS Outturn at 2015-16 financial year end

Chief Executive's Office (CEO)					
Directorate / Service area	Outturn Position exclusive of savings not achieved £'000	Targeted 2015-16 Savings not realised £'000	Outturn Position net of savings not realised £'000	Movement since Period 3 Red= Adverse (Green) = Favourable	Headline Comment
Customer Relations	10	0	10	(2)	Professional fees incurred during a complaint investigation.

Members Costs	5	0	5	(12)	Improvement from month 9 due to savings realised from the Committee Chair.
Democratic Services	(84)	0	(84)	(24)	Savings in supplies & services and Cabinet office grants
Legal	(19)	0	(19)	(1)	Savings in supplies & services and unfilled staff vacancy
Public Protection	(58)	0	(58)	(23)	Savings in supplies & services and increased income
Audit	(22)	0	(22)	(12)	Savings in supplies & services and unfilled staff vacancy
Benefits	(182)	n/a	(182)	(114)	Savings in Housing Benefit awarded and reduced administration costs.
Council Tax & NNDR Administration	39	0	39	(17)	Overspend due to shortfall in Court summons income and redundancy costs for Officer
Cashiers	9	0	9	(5)	Overspend is largely attributable to increased annual card fees
Revenues Systems Administration	(32)	0	(32)	0	Vacant post, reduced petrol costs and reduced system costs as proportion now charged to Housing Benefits
Policy and Partnership Management	(39)	0	(39)	15	Movement due to contribution to Modern Government project and additional supplies and services costs
Other CEO	6	0	6	19	See Appendix 10
tal CEO at Outturn	(367)	0	(367)	(176)	Total CEO Outturn at 2015-16 financial year end

Directorate / Outturn **Targeted** Outturn Movement **Headline Comment** 2015-16 Service area **Position Position** since Savings net of Period 3 exclusive of savings not savings not Red= not achieved realised realised Adverse (Green) = £'000 £'000 £'000 Favourable Corporate (COL) **Audit Commission** (41) (41) (9) Mainly savings in relation to the auditing of grant claims and n/a Fees (Certification statutory inspection fees Grant Claims) **Drainage Levies** 10 0 10 0 Drainage Levy original budget insufficient for service cost Coroner Fees 16 0 16 0 Original budget insufficient for service costs (138)**Gwent Crematorium** 0 (138)(48)Increased income from activity at the Gwent Crematorium Early Retirement 202 n/a 202 35 Additional pension strain cost of notified in latter part of 2015/16 **Pension Costs** 

Directorate / Service area	Outturn Position exclusive of savings not achieved £'000	Targeted 2015-16 Savings not realised £'000	Outturn Position net of savings not realised £'000	Movement since Period 3 Red= Adverse (Green) = Favourable	Headline Comment
Insurance Premium Payment(Direct)	(98)	n/a	(98)	(31)	Based on reduction in premium costs as a result of the tender completed in September 2015.
Insurance Settlement Expenditure	(2)	0	(2)	(2)	Insurance settlement claims predicted to be lower due to reduced claims activity
Indirect Revenue Gains Reserve	(138)	0	(138)	(41)	Rate rebates from MCC Properties
Other Corporate	(5)	0	(5)	2	See appendix 11
Total COL at Outturn	(194)	0	(194)	(94)	Total COL Outturn at 2015-16 financial year end

ס					
இppropriations					
(APP)					
Attributable Costs - Fixed Asset Disposal	(95)	0	(95)	(13)	12 Schemes delayed mainly due to a rethink of disposal strategy to optimise receipts. The balance on this budget is requested as slippage into 1617
Interest and Investment Income	(52)	0	(52)	(3)	Increased cash income due to increased cash balances - in turn due to temporary borrowing taken out when rates were advantageous to prevent concentrated borrowing at difficult times.
Interest Payable and Similar Charges	(368)	n/a	(368)	19	Saving against budget due to long term debt not being taken out and temporary borrowing being at a lower rate than budgeted
Charges Required Under Regulation	(240)	n/a	(240)	1	Consistent with recovery plan intentions, a planned set aside of £6m of capital receipts in 2016/17 will be brought forward a year from 16/17 as there is a balance of receipts available to do this and this has achieved a saving on MRP payments due.
Earmarked Contributions Reserves (Revenue)	1,035	n/a	1,035	130	See separate reserves section
Other Appropriations	(62)	0	(62)	(62)	Other investment income

Directorate / Service area	Outturn Position exclusive of savings not achieved £'000	Targeted 2015-16 Savings not realised £'000	Outturn Position net of savings not realised £'000	Movement since Period 3 Red= Adverse (Green) = Favourable	Headline Comment
Total APP at Outturn	218	0	218	72	App Outturn at 2015-16 financial year end

Financing (FIN)					
Council Tax	(910)	n/a	(910)	(160)	Surplus due to projected better Council Tax Collection rates and an increased Council Tax base.
Benefit Support	(191)	n/a	(191)	(20)	The outturn reflects the current commitments within the system. As caseloads continue to reduce,
Total Financing	(1,101)	0	(1,101)	(180)	
Grand Total @	(1,213)	537	(676)	(878)	Total Outturn at 2015-16 Financial Year End

To Note detailed monitoring information together with a narrative of more significant variance over £25,000 is provided in the Select Appendices 2 to 5.

## 3.2 **SCHOOLS**

3.2.1 Each of the Authority's Schools is directly governed by a Board of Governors, which is responsible for managing the school's finances. However, the Authority also holds a key responsibility for monitoring the overall financial performance of schools. Below is a table showing the Schools' balances outturn position for 2015-16.

Council Fund Outturn 2015/16– Schools position (Period 4)	(A) Opening Reserves (Surplus) / Deficit Position 2015/16	(B) Budgeted Draw on School Balances 2015-16	(C) Variance on Budgeted Reserve Draw	(D) Draw on School Balances @ Outturn	Reserve Balances at 2015-16 Outturn (A+D)	(D) Draw Forecasted on School Balances @ Month 9	Variance Month 9 To Outturn	Draw Forecasted on School Balances @ Month 6	Draw Forecasted on School Balances @ Month 2
(1 01100 4)	£'000	£'000	£'000	£'000	£'000	£'000	£'000	£'000	£'000
Clusters									
Abergavenny	(412)	124	(305)	(181)	(594)	46	(227)	(19)	100
<b>C</b> aldicot	(426)	275	(439)	(164)	(590)	112	(276)	153	252
Chepstow	98	36	84	120	218	80	40	63	45
Monmouth	(424)	166	(41)	125	(299)	138	(13)	154	193
ωSpecial	24	(18)	103	85	109	116	(31)	105	(28)
○ Total	(1,140)	583	(598)	(15)	(1,156)	491	(507)	457	562

- 3.2.2 School balances at the beginning of the financial year amounted to £1,140,000. The Schools will contribute a net £15,000 to school balances for 2015/16, therefore leaving £1,156,000 as the closing reserve balances. This is against a declining collective school reserves position both budgeted for and reported in previous 3 quarters. The same volatility in outturn has been experienced as in 2014-15. CYP regard their forecasting compromised by the ad hoc release of funding from Education Achievement Service during the last quarter. By way of illustration, unanticipated grant awards to Monmouthshire schools amounted to £315k in just March 2016 alone. CYP regard pragmatically there is very little structured improvement that can be achieved in such a volatile funding arrangement, and that such awards will tend to compensate for project costs already being progressed, so having a generally beneficial effect on the schools usage of their reserves. It is not an ideal situation, but one that is being addressed with EAS colleagues.
- 3.2.3 Within these summary figures, of particular note, is the deficit reserve position forecasted for the Chepstow Cluster. Chepstow Comprehensive School does have a recovery plan in place, however it has missed its recovery target by circa £100k for 2015-16. This simplistically is due to the contribution to redundancy costs that the school has incurred and additional water rates demands. The formal school budget submitted for 2016-17 proposes an improvement on reserve levels of £200k. Governors accept a proposition to make a further £56k savings, to keep on track with the reserve improvements supplied and endorsed in their original recovery plan. This would rectify the effect of 2015-16 position in full. They are working through the detail of that at the moment and intend to communicate intentions to CYP colleagues for consideration of their continued support.

- 3.2.4 5 Five schools exhibited a deficit position at the start of 2015/16; Llanvihangel Crucorney, Castle Park, Chepstow Comprehensive, Llandogo and Mounton House Special School. Of these five schools, the following three have seen an increase in their deficit at outturn and their balances are as follows: Chepstow School (£414,067) due to water charges and an increase in exam fees; Llanvihangel Crucorney (£23,605) as a result of having to employ an additional teacher due to increased pupil numbers; and Mounton House Special School (£154,854), due to significant staffing changes and a delay in grant funding through the ESF project. The other two schools have seen a decrease in their deficit balance. One additional school, Overmonnow Primary, is now also exhibiting a deficit (£19,101), taking the total number of schools in a deficit position to six at the end of 2015/16.
- 3.2.5 Schools balances are exhibiting a fluctuating trend with some schools showing a continuing reduction in schools balances which is of concern and others a more balanced trend.

Financial Year-end	Net level of School Balances
2011-12	(965)
2012-13	(1,240)
2013-14	(988)
2014-15	(1,140)
2015-16	(1,156)

- There has been a significant reliance on reserve balances to supplement school spending plans in the last 4 years across individual schools with a certain amount of replenishment, to the extent that a number of balances now exceed Welsh Government guideline levels of no more than £50,000 for a primary school and £100,000 for a secondary school. CYP colleagues are intent to undertake a more in-depth review into extent of individual balances in conjunction with recent 2016-17 reported reserve usage with a view to ensuring levels do not exceed WG guidance levels. The results of this exercise will be reported alongside 2016/17 qtr1 activity.
- 3.2.7 Further information on Schools is provided in Children & Young People Select Appendix 5. Individual School Balances are available in Appendix 14 CYP School Select.

## 3.3 **2015/16 Savings Progress**

3.3.1 This section monitors the specific savings initiatives and the progress made in delivering them in full by the end of 2015/16 financial year as part of the MTFP budgeting process.

In summary they are as follows:

### 2015/16 Mandated Budgeted Savings Outturn

DIRECTORATE	Specific Savings Initiatives 2015/16 £'s	Savings Identified @ Outturn £'s	Percentage of Savings Achieved %	Delayed Savings to 2016/17	Savings Unachievable in 2015/16
Children & Young People	1,514,000	1,398,000	92%	0	116,000
Social Care & Health	274,000	274,000	100%	0	0
Enterprise	1,392,983	1,046,728	75%	125,000	221,255
Operations	1,513,000	1,463,000	97%	75,000	0
Chief Executives Office	85,000	85,000	100%	0	0
Total Budgeted Savings	4,778,983	4,266,728	89%	200,000	337,255

- 3.3.2 Mandated savings of 89% were achieved by outturn, with £337,255 being deemed as unachievable, a further £200,000 is expected to crystallise in 2016-17. This is an improvement on month 9 data which concluded 83% savings being made collectively.
- 3.3.3 The savings appendix also has a traffic light system to indicate whether savings are likely to be achieved or have reasons explaining the mandates delayed implementation against the original and revised delivery recovery plans. The following comments are in regard to savings mandates that have not been met.

#### Operations (OPS)

- Highways advertising income is forecasting a £50,000 delayed saving due to planning issues in regard to the implementation of the scheme. The saving against budget has been achieved through other means to compensate for these delayed savings.
- Trade Waste cannot reach the extra trade waste re-cycling bags target of £25,000, expectations are that this can be achieved in future periods.

#### Enterprise (ENT)

- Utility supply issues at the Caldicot 3G sports pitch has resulted in reduced income of £15,000 and £15,000 for caretaker charges at Abergavenny Leisure Centre. Delayed Lighting installed at the 3G pitch resulted in only partial income being reached against alternative delivery plans amounting to £5k since month 6 in total.
- Sustainable Energy Initiatives is reporting £18,110 of unachievable income targets though this has been offset by additional Cemetery income.
- Museums, Shirehall & Castles and Tourism £15,000 shortfall due extra staffing requirements at Chepstow TIC which was closed for the winter and unattainable green screen savings (£10,000) and conservation income (£20,000). There has been no positive impact as a result of the alternative delivery plan at Outturn.
- In House development of ICT systems and associated income generation through future sales estimated at £100,000 will not occur.
- MCC Markets has reported that the extra income of £28,145 from the Markets has been unachievable due to budget pressures relating to the Borough theatre. The service has achieved £42k against the alternative delivery plan of ceasing all repair and maintenance work to the asset portfolio.
- The delayed implementation of the Community Hubs project to 2016-17 has led to a £125,000 savings shortfall.

#### Children and Young People (CYP)

• The Youth Service are forecasting to achieve £84,000 of the mandated savings (£200,000) and have identified the shortfall as being two grants that have been delayed until 2016/17 that were also part of the alternative delivery plan agreed in December by Cabinet

#### Social Care & Health (SCH)

• The Mandates for Adult Social Care Service re-design and the transfer of SCH Transition project staff to Bright New Futures are forecast to be fully achieved.

## Chief Executive's Office

• All current financial year savings have been identified within the Chief Executive's section of responsibility.

## 3.4 Capital Position

## 3.4.1 The summary Capital position as at Outturn is as follows

MCC CAPITAL BUDGET MONITORING 2015-16 AT Outturn by SELECT COMMITTEE						
CAPITAL BUDGET SELECT PORTFOLIO	Actual Outturn	Slippage Brought Forward	Total Approved Budget 2015/16	Provisional Capital Slippage to 2016/17	Revised Capital Budget 2015/16	Capital Expenditure Variance £'000
	£'000	£'000	£'000	£'000	£'000	
Children & Young	11,276	7,267	51,330	(39,731)	11,599	(323)
People						
Adult	321	35	353	(30)	323	(1)
Economic &	88	531	759	(680)	79	9
Development						
<b>Strong Communities</b>	6,637	2,940	10,073	(3,243)	6,831	(193)
Capital Schemes	18,322	10,773	62,515	(43,684)	18,832	(508)
Total						

CAPITAL BUDGET SCHEME	Actual Outturn	Slippage Brought Forward	Total Approved Budget 2015/16	Provisional Capital Slippage to 2016/17	Revised Capital Budget 2015/16	Capital Expenditure Variance £'000
	£'000	£'000	£'000	£'000	£'000	
Asset Management Schemes	2,710	889	3,603	(604)	2,999	(289)
Future Schools	10,022	6,699	48,896	(38,875)	10,022	0
Other School development Schemes	171	219	1,075	(847)	227	(56)
Infrastructure & Transport	3,135	671	4,566	(1,408)	3,158	(23)
Regeneration Schemes	517	947	1,654	(1,096)	558	(41)
Sustainability Schemes	4	81	81	0	81	(77)
County Farm Schemes	208	152	352	(144)	208	0
Inclusion Schemes	1,235	348	1,354	(119)	1,235	0
ICT Schemes	181	188	288	(107)	181	0
Other Schemes	142	580	646	(483)	162	(20)
Capital Schemes Total	18,323	10,773	62,515	(43,684)	18,831	(508)

3.5.2 At quarter 3 it was highlighted that service managers had requested far lower slippage levels £2,433,000 and £38,000 for services managers and property services respectively. The risk that managers would struggle to convert the extent of commitments during the last quarter into actual expenditure has been borne out, and raises a concern about the quality of their forecasting.

3.5.3 The same discipline has been applied to the consideration of slippage at outturn as in 2014-15 to recommend appropriate slippage levels to Members, i.e.

whether there has been little or no progress in previous 12 month,

• the level of expenditure incurred this year has been less that in year budget and slippage b/fwd., to consider any opportunity to realign the budget to more realistic levels or reprofile budget more accurately over multiple years,

• or where there are identified problems/barriers to progress e.g. no agreement over scheme, archaeological considerations, planning considerations not yet satisfied or where the manager hasn't clearly evidenced why this should be slippage in the request made.

The following services have made requests for slippage, which are categorised into those proposed to Members for endorsement and those not.

Project Narrative	Amount Proposed for endorsement £'000	Amounts not proposed for endorsement £'000
Future Schools	38,875	
Connected Worker application	38	
Retaining wall &bridges	30	
Carriageway resurfacing	196	
Public Realm improvements	443	
Rockfield Car Park	265	
Sub total	972	
Energy Efficiency Street Lighting	434	
ICT Schools	827	
SharePoint/active directory purchase	11	
• •	35	
EPOS Museums		(10)
Sub total	873	(10)
	Future Schools  Connected Worker application Retaining wall &bridges Carriageway resurfacing Public Realm improvements Rockfield Car Park Sub total  Energy Efficiency Street Lighting  ICT Schools SharePoint/active directory purchase Intranet/internet functionality EPOS Museums	Future Schools  Future Schools  Connected Worker application Retaining wall &bridges Carriageway resurfacing Public Realm improvements A43 Rockfield Car Park Sub total  Energy Efficiency Street Lighting  ICT Schools SharePoint/active directory purchase Intranet/internet functionality EPOS Museums

Rage 36

L Widenham	Agresso upgrade	10	
	Revenues online facilities	13	
	Sub total	23	
I Bakewell	DFGs	7	
1 Bakeron	51.00		
S Wiggam	Low cost home ownership	112	
D Hill Howells	Woodstock Way Linkage (sc106)	177	
	Community Hubs Infrastructure	60	
	Farms Portfolio maintenance	138	
	Area Management	20	
	Caerwent House	300	
	Town Centre partnership	2	
	Sub total	697	
R Rawlings	Abergavenny Town Team	30	
- To the second of the second	l manganeous, remines		
R Hoggins	Granville St & Wyebridge St Car park	185	
R O'Dwyer	Property – combined	207	
	ESR Access for all schools		(49)
	Replacement cattle market	173	(10)
	Provision of gas interlocks school		(11)
	kitchens		
	Asbestos removal		(45)
	Sub total	380	(105)
M Lewis	Caldicot Castle Kitchen improvements	34	
W Lewis	Public rights of way improvements	40	
	Sub total	74	
	oub total	14	
M Moran	Monmouth Sports Ground Drainage	23	
William	MUGA Byfield Lane (sc106)	5	
	Magor & Undy (sc106)		(32)
	Recreation Croesonen (sc106)	40	(02)
	Caldicot 3g pitch (sc106)	27	
	Combined 3 Monmouth Developments (sc106)	314	
	Caerwent offsite recreation (sc106)	300	
	Sub total	709	(32)
P Keeble	Croesonen Infant Site (sc106)		(23)
r iveenie	Cidesorieri irilarit Site (SC100)		(43)

M Davies	Pedestrian Improvements land of Sudbrook Way (sc106)	off 28	
B Winstanley	County Farms disposal Non county farms disposal Sub total	7 278 <b>285</b>	
	TOTAL	43,686	(170)

- 3.5.5 The section 106 unendorsed slippage provides no net saving to the authority and will be returned to sc106 balances for subsequent recommendation for subsequent reallocation by officers and consideration by Cabinet.
- 3.5.6 The net underspent funding envelope for Future schools is being slipped forward in full but as yet scheme specific costs identified still fall significantly outside this limit, pending further consideration by Project Board.

## 3-6 Capital Outturn

- After allowing for most of the indicative slippage volunteered by services, the capital programme for 2015-16 is £508k underspent, a significant improvement on £76k reported underspend at month 9, and is predominantly the effect of underspends to Thornwell sewer diversion works £231k, slippage requests proposed to be declined totalling £170k, and £80k underspends in development schemes under £250 (mainly abortive PV schemes). £13k underspend Rogiet carpark and £10k unspent road safety grant expenditure.
- 3.6.2 Of this £508k underspend, considering the financing sources below, £433k is available to be reallocated to other schemes, with the balance either being returned to Sc106 pot, or resulting in an underspend in grant income which cannot be re-utilised
- 3.6.3 There are number of capital pressures that are not currently captured in the capital programme:
  - The tendered prices on the Future Schools programme are currently being worked through and may result in a capital pressure
  - The demand for Disabled Facility Grants is currently running ahead of the annual £600k budget. There is an indicative backlog totalling circa £350k.
  - The Community Hub in Abergavenny the previous decision made by Members in de-committing the Abergavenny Library project recommended that specific capital budgets to develop a Community Hub along with projects to improve the public realm that supports regeneration of the town centre (the Better Bryn Y Cwm Plan) be brought forward to be financed from the funding released.
  - There has been a proposal that the Council vacate Innovation House and sell the asset, to generate a capital receipt and generate revenue savings. This necessitates work to J and E block at the Usk HQ to convert to office space and early indications suggest costs of circa £1.2m
  - Long list of capital pressures presented at Cabinet and Council when setting the Capital MTFP in January 2016, including considerable backlogs in Infrastructure, property, compliance with DDA, and Public Rights of Way.

3.6.4 It is recommended that Members hold the available balance of circa £433k resources, until there is cost certainty with the Future Schools programme as this remains the Council's top priority.

## 3.7 Capital Financing and Receipts

3.7.1 Given the anticipated capital spending profile reported in para 3.4.1, the following financing mechanisms are expected to be utilised.

MCC CAPITAL FINA	ANCING BU	DGET MO	NITORING 2	2015-16 AT	Outturn BY F	INANCING C	ATEGORY	
CAPITAL FINANCING SCHEME	Annual Financing Forecast £'000	Slippage Brought Forward £'000	Original Budget £'000	Budget Revisions £'000	Total Approved Financing Budget 2015/16 £'000	Provisional Budget Slippage to 2016/17	Revised Financing Budget 2015/16	Increase / Reduction 2015/16 Capital Financing £'000
Supported Borrowing	2,420	0	2,420	0	2,420	0	2,420	0
General Capital Grant	1,462	0	1,462	0	1,462	0	1,462	0
Grants and Contributions	5,366	3,952	16,816	672	21,441	(16,050)	5,391	(25)
S106 Contributions	379	690	0	619	1,309	(880)	429	(50)
Unsupported Borrowing	10	1,274	15,311	(5,023)	11,563	(11,553)	10	0
Earmarked Reserve & Revenue Funding	920	409	490	622	1,520	(590)	930	(10)
Capital Receipts	7,689	4,414	11,134	7,062	22,611	(14,500)	8,112	(423)
Low Cost Home Ownership Receipts	77	33	0	156	189	(112)	77	0
Unfinanced	0	0	0	0	0		0	0
Capital Financing Total	18,323	10,773	47,633	4,108	62,515	(43,684)	18,831	(508)

#### 3.8 Useable Capital Receipts Available

3.8.1 In the table below, the effect of the changes to the forecast capital receipts on the useable capital receipts balances available to meet future capital commitments is shown. This is also compared to the balances forecast within the 2015/19 MTFP capital budget proposals.

## **Movement in Available Useable Capital Receipts Forecast**

TOTAL RECEIPTS	2015/16	2016/17	2017/18	2018/19	2019/20
	£'000	£'000	£'000	£'000	£'000
Balance b/f 1 <sup>st</sup> April	17,440	5,312	11,815	(2,684)	(1,751)
Deferred Capital Receipts	4	4	4	4	4
Less: Set aside Capital Receipts	(6,250)	0	0	0	0
Less: Receipts to be applied – General	(2,397)	(2,009)	(509)	(509)	(509)
Less: Receipts to be applied - 21C Schools	(5,292)	(5,918)	(17,662)	(3,962)	0
TOTAL Actual / Estimated balance c/f 31st March	3,501	(2,615)	(6,356)	(7,155)	(2,260)
Receipts forecast to be received in year as 2015/19 MTFP	10,235	25,220	2,150	0	0
Increase / (decrease) in forecast receipts forecast at month 6	(8,428)	(3,520)	3,250	5,400	5,500
Less Set Aside Capital receipts (end of Year)	0	(7,274)	(1,732)	0	0
Anticipated Capital Receipt Levels	5,312	11,815	(2,684)	(1,751)	3,244
TOTAL Estimated balance reported in 2015/19 MTFP Capital Budget proposals	11,660	21,104	11,542	10,388	10,388
Increase / (Decrease) compared to MTFP Capital Receipts Forecast	(6,348)	(9,290)	(14,227)	(12,139)	(7,144)

#### Points to note:

- The net reduction in the capital receipts forecast in 15/16 is due to the delay in an LDP receipt & the Coed Glas receipt from 15/16 to 16/17 (£8.1m).
- The deposit received against the old Abergavenny cattle market sale is not included in 2015-16 receipts (£1.6m), and has been subsumed alongside the balance of receipt in 2016-17.
- The decrease in receipts in 16/17 is due to a delay in LDP receipts offset by delayed Coed Glas receipt.

- The increase in forecast receipts in 17/18 is due to slippage of LDP receipts from 16/17 to 17/18.
- 3.8.2 The decrease in the Capital receipts balance of £6.3m compared to the MTFP at 31/3/2016 is due to: the reduction in forecast receipts (£8.4m); an increase in receipts applied to the 21C schools program (£6.2m) and corresponding decrease in borrowing - approved in the 1617 capital mtfp; and a set aside of capital receipts to reduce MRP payments (£6.2m) approved by Cabinet; Offset by slippage of capital receipts funded budgets (mainly 21C schools) to 1617 (£14.6m).
- 3.8.3 The balance of receipts forecast to be available at the end of the mtfp window, 31/3/2019 is reduced against the forecast in the 15/16 MTFP by £7.1m mainly due to the increase in total set aside of capital receipts from £10.5m to £15.2m and an increase in budgets funded by capital receipts, including virements from borrowing within the 21C schools program (£5.0m).
- 3.8.4 It is normal practice to only utilise capital receipt balances received in previous years. Although this was planned in the Capital mtfp, it is necessary to utilise receipts within the year of receipt. This introduces a considerable risk around the impact of delayed receipts.
- 3.8.5 The Council has agreed to the inclusion of Future Schools initiative within the Capital Programme and this relies on utilising £29.7 million of capital receipts during this next 4 year MTFP period. Consequently the balance of capital receipts available for other schemes during this MTFP window has considerably reduced. There is increasing concern given the apparent slippage in realising receipts, that the funding of Future schools may be compromised, and necessitate unbudgeted borrowing costs as borrowing replaces receipts, thereby requiring greater revenue savings from Directorates. Page

## **Reserve Usage**

Revenue and capital monitoring reflects an approved use of reserves. Building upon the inclusion of a reserve summary provided as part of 2014-15 monitoring the following table indicates the anticipated position both at the end of 2015-16 but also the predicted position for 2016-17 based on decisions already made. It also includes the reserve recommendations being made as part of this report.

#### **SUMMARY EARMARKED RESERVES POSITION 2015-16 AT Outturn**

Earmarked Reserves	2014-15	Reven	ue	Capital	2015-16	Rever	nue	Capital	2016-17
		Approved	Usage	Usage		Approved	d Usage	Usage	
	b/fwd	Replenishment	Draw on			Replenishment	Draw on		c/fwd
		of Reserves	Reserves			of Reserves	Reserves		
Invest to Redesign	(1,483,522)	(399,431)	406,883	177,915	(1,298,155)	(72,508)	507,357	233,363	(639,943)
IT Transformation	(639,840)	(418,674)	73,200	98,479	(886,835)			248,862	(637,974)
Insurance & Risk Management	(2,250,388)	(30,000)	1,043,992		(1,236,396)				(1,236,396)
Capital Receipt Regeneration	(460,342)		137,981		(322,361)		95,376		(226,985)
Treasury Equalisation	(990,024)				(990,024)				(990,024)
Redundancy & Pensions	(599,936)	(1,036,754)	325,434		(1,311,256)		592,521		(718,735)
Capital Investment	(1,620,945)	(15,500)		371,846	(1,264,599)			619,236	(645,363)
Proprity Investment	(1,973,294)	(62,717)	915,942		(1,120,069)		703,914		(416,155)
useums Acquisitions	(59,798)		3,038		(56,760)				(56,760)
Pections	(83,183)	(25,000)			(108,183)	(25,000)	100,000		(33,183)
crass Routes Buses	(160,615)	(5,000)	25,913		(139,702)	(5,000)			(144,702)
Sub Total	(10,321,888)	(1,993,076)	2,932,383	648,239	(8,734,342)	(102,508)	1,999,168	1,091,461	(5,936,499)
Restricted Use Reserves									
Chairman's	(36,754)		36,754		0)				0
Youth Offending Team	(382,226)		57,226		(325,000)				(325,000)
Building Control Trading	(490)	(11,518)			(12,008)				(12,008)
Outdoor Education Centres	(190,280)				(190,280)				(190,280)
CYP Maternity	0	(104,000)			(104,000)				(104,000)
I Learn Wales	(48,674)		48,674		0				0
Total Earmarked Reserves	(10,980,311)	(2,108,594)	3,075,037	648,239	(9,365,628)	(102,508)	1,999,168	1,091,461	(6,377,507)

3.9.2 This indicates that by the end of 2016-17 the Council is likely to utilise about 42% of the useable earmarked reserves brought forward from 2014-15, based on approvals to use reserves so far. This is a small improvement on the reported levels at month 9 and is a mixture of revised delayed usage together with the welcome effect from Enterprise Directorate activities. This Directorate's activities no longer necessitates £130k funding for innovation services allowing the effect of MCC's Circuit of Wales costs (£110k) to be absorbed (subject to a separate report for Member approval of this) without

further compromising reserve levels. In addition, the community fundraising levels in relation to Eisteddfod of £130k so far, has the effect of reducing the Council's exposure and obligation to bankrolling the shortfall in community funding targets of £300k. This latter revision is based on the extent of fundraising achieved at the end of 2015-16, it may be possible to reduce this obligation still further during 2016-17 based on further community success.

- Given the forecast use of earmarked reserves, Cabinet approved the following change in practice to ensure adequacy of reserves for the MTFP:
  - Increase workforce planning and redeployment to reduce the need for reserves to cover redundancies
  - Any request for reserve funding must first explore whether existing budgets, or external funding sources can be used for the proposal accepting this may require a change in priorities if existing budget are used
  - Use of reserves to implement budget savings must use the saving first to repay the reserve
  - IT investment bids will need to be considered in the core capital programme when the IT investment reserve is extinguished, this may necessitate displacing some of the core capital programme allocations depending on the priorities agreed
- 3.9.4 If action is not taken to slow down the use of ear marked reserves through the above mechanisms, consideration will increasingly need to be given to budgeting to replenish reserves or including in the base budget requests that would normally have been funded by reserves, both of which will increase the resource gap in the MTFP and the need for a greater extent of revenue savings and upheaval to services.
- An actuarial assessment on the Council's insurance provision allows earmarked reserve levels to be realigned largely to part replenish redundancy 3.9.5 reserve, invest to redesign and IT reserve. The iLearnWales (£49k) reserve is recommended to be transferred to the IT reserve to help fund schools IT replacement as Raglan underspend hasn't manifested itself to extent proposed. The Chairman's Reserve (£37k) has not been used for several years and therefore it is recommended that it is released to enable replenishment of other reserves. The recommended replenishment of reserves is indicated in the table below:

Sources of Reserve Replenishment	£'000	Proposals	£'000
General underspend	677	Redundancy reserve top up	1,037
Chairman's reserve extinguishment	37	IT reserve top up	419
Ilearn Wales extinguishment	49	Invest to redesign top up	350
Release of 201516 MMI reserve contribution	168		
Reallocation of insurance provision balance	876		
Total	1,806	Total	1,806

3.9.6 The extent and nature of reserve replenishment is based on a trend in pressure rather than explicit costs anticipated. The only exception to this being a recent understanding that City Deal considerations will require an additional top up contribution of £500,000 from partner Councils. Our anticipated proportion necessitates a payment of £30,832 which is proposed to be an additional budgeted draw on the invest to redesign reserve.

#### 4 REASONS

4.1 To improve budget monitoring and forecasting information being provided to Senior Officers and Members.

#### 5 RESOURCE IMPLICATIONS

5.1 The forecast overspend and use of earmarked reserves, requires action to be taken to ensure that the budget is kept on track and earmarked reserves are maintained at an adequate level for the MTFP.

#### 6 WELL BEING OF FUTURE GENERATIONS IMPLICATIONS AND CORPORATE PARENTING

The decisions highlighted in this report have no future generations and corporate parenting implications.

#### **CONSULTEES**

Page,44

Strategic Leadership Team All Cabinet Members All Select Committee Chairman Head of Legal Services Head of Finance

#### 8 BACKGROUND PAPERS

8.1 Outturn monitoring reports, as per the hyperlinks provided in the Appendices

#### 9 AUTHOR

Mark Howcroft - Assistant Head of Finance

Dave Jarrett – Senior Accountant Business Support

#### 10 CONTACT DETAILS

#### e-mail. markhowcroft@monmouthshire.gov.uk

#### **Appendices (attached below)**

Appendix 1	Mandated Savings Progress Report
Appendix 2	Strong Communities Select Committee portfolio position statement
Appendix 3	Economy and Development Select Committee portfolio position statement
Appendix 4	Adult Select Committee portfolio position statement
Appendix 5	Children and Young People Select Committee portfolio position statement

#### Appendix 2C to 5C (click link to reports page on Hub)

Appendix 2C M9 Capital Monitoring Strong Communities Select 2015-16

Appendix 3C M9 Capital Monitoring Economic & Development Select 2015-16

Appendix 4C M9 Capital Monitoring Adult Social Care & Health Select 2015-16

Appendix 5C M9 Capital Monitoring Children & Young People Select 2015-16

## Appendix 6 to 14 (click link to reports page on Hub)

Appendix 6 M9 Social Care & Health Revenue Budget Monitoring 2015-16
Appendix 7 M9 Chiildren & Young Peple Revenue Budget Monitoring 2015-16
Appendix 8 M9 Enterprise Revenue Budget Monitoring 2015-16
Appendix 9 M9 Operations Revenue Budget Monitoring 2015-16
Appendix 10 M9 Chief Executive Office Revenue Budget Monitoring 2015-16
Appendix 11 M9 Corporate Revenue Budget Monitoring 2015-16
Appendix 12 M9 Appropriations Revenue Budget Monitoring 2015-16
Appendix 13 M9 Financing Revenue Budget Monitoring 2015-16
Appendix 14 M9 School Movement on Reserves 2015-16
Appendix SM M9 Savings Mandates 2015-16

This page is intentionally left blank

Appendix 1
Budgeted Service Savings Mandates Progress 2015/16

DIRECTORATE	Saving included in 2015/16 Budget £'000	Savings reported achieved month 2	Savings reported achieved month 6	Savings reported achieved month 9	Savings achieved @ outturn £'000	Percentage progress in achieving savings %	Delayed savings £'000	Savings not achievable £'000
Children & Young People	1,514	1,400	1,377	1,377		92%		116
Social Care & Health	274	274	274	274		100%		0
Enterprise	1,393	1,025	975	1,015	1,047	75%	125	221
Operations	1,513	1,211	1,258	1,438	1,463	97%	75	0
Chief Executive's	85	85	85	85	85	100%	0	0
Total Mandated Service Savings 2015-16	4,779	3,995	3,969	4,189	4,267	89%	200	337

CHILDREN & YOUNG PEOPL		Covingo	Coving	Volue of	Volue of	Value of	Value of	Doloved	Covings	Accessment of	Risk of
Budget proposals 2015/16	Mandate No.	Savings Mandate Narrative	Saving included in 2015/16 Budget	Value of Saving Forecast at Month 2 £s	Value of Saving Forecast at Month 6 £'s	Value of Saving Forecast at Month 9 £'s	Value of Saving achieved at Outturn £'s	Delayed savings £'s	Savings not achievable £'s	Assessment of progress	curren forecas saving NOT being achieve ( High )
Schools delegated budgets	16	Proposal is about finding opportunities to reduce costs in schools. Schools budgets will be protected at cash limit, this means no pay inflation and or non pay inflation is provided for in funding,	1,124,000	1,124,000	1,124,000	1,124,000	1,124,000	0	0	Fully met, the delegated funds were reduced to all schools.	
School library service - combine with general  brary service	18	Continuation of 2014- 15 mandate. Service costs expired in 2014- 15	20,000	20,000	20,000	20,000	20,000	0	0	Fully met, SLS has	closed
School Music service -	20	Continuation of 2014- 15 mandate. Total MCC contribution to schools music service is £260k, exploration of alternative models to reduce the subsidy required	50,000	50,000	50,000	50,000	50,000	0	0	Fully met, Gwent music have worked very successfully on other income generation and have worked very closely with us to achieve this	

CYP Transformation Additional Needs/Mounton House	35	Review the core offer and funding for all Special Needs Resource Bases across Monmouthshire £100k, Review of service functions to create efficiencies across services and rationalise with a view to reduce expenditure £20k.	120,000	120,000	120,000	120,000	120,000	0	Fully met, new SLA produced and schools have brought in	
Youth Services	42	Replace core funding with other income sources	200,000	86,000	63,000	63,000	84,000	0	£84,000 the savings have been met, but the service are reporting an £116k overspend at Outturn. This is due to two grants being delayed.	High

1,514,000 1,400,000 1,377,000 1,377,000 **1,398,000** 0 116,000

SOCIAL CARE & HEALTH											
Budget proposals 2014/15	Savings Mandate Narrative	Saving included in 2015/16 Budget	Value of Saving Forecast at Month 2 £s	Value of Saving Forecast at Month 6 £'s	Value of Saving Forecast at Month 9 £'s	Value of Saving achieved at Outturn £'s	Delayed savings £'s	Savings not achievable £'s	Assessment of progress	Risk of current forecast saving NOT being achieved ( High / Medium / Low )	Risk of current forecast saving NOT being achieved ( High /
	Combining our initiative with Bright new futures to establish a shared service model	14,000	14,000	14,000	14,000	14,000	0	0	Savings Achieved	N/A	Low
Sustaining Independent Lives in the community  TU ຜູ້	Cabinet report and business case presented on 2nd Oct 2013, aim is to divert people from needing statutory services through Local Area Coordination and small local enterprises	260,000	260,000	260,000	260,000	260,000	0	0	Savings Achieved	N/A	Low

274,000	274,000	274,000	274,000	274,000	0	0

ENTERPRISE											
Budget proposals 2015/16	Mandate No.	Savings Mandate Narrative	Saving included in 2015/16 Budget	Value of Saving Forecast at Month 2 £s	Value of Saving Forecast at Month 6 £'s	Value of Saving Forecast at Month 9 £'s	Value of Saving achieved at Outturn £'s	Delayed savings £'s	Savings not achievable £'s	Assessment of progress	Risk of current forecast saving NOT being achieved ( High /
DEVELOPMENT OF LEISURE SERVICES	1	Leisure centre staffing remodelled £115k, admin and clerical review £66k, support services review £20k, reduction caretaking Abergavenny £15k, outdor education reduction £25k, leisure supplies and service £25k, increased income through fiteness and sport offer £155k	420,983	420,983	385,983	390,983	390,983	-		15k Caretaker savings will not be achieved as the school didn't charge us until 15-16 so there is a full years charge in this year. 15k 3G pitch income will not be achieved due to delays in the implementation of the lighting and electricity which had affected the number of bookings, this is a £5k improvement on the position at M6 £35K achievable in alternative delivery plans Delayed Lighting	High

Collaboration on housing services and development of careline services	2	Continuation of 2014- 15 mandate involving the commercialisation of careline service, one housing solutions service with TCBC focussed on enabling wider access to housing options and providing greater	55,000	55,000	55,000	55,000		-	Saving fully achieved	Low
Sustainable energy initiatives	5	3 year mandate starting 2014-15, 2015-16 commitment Investing in biomass boilers £15k,sustainable energy initiatives £18k	33,000				14,890		The section has achieved £14,890 through the Alternative Delivery Plan (agreed by cabinet 2nd Dec) - £33K achievable. The remaining element of the saving that has not been achieved has been offset in the division through increased income from within the cemeteries section.	

Museums, Shirehall &	6	Continuation of 2014-	190,000	170,000	145,000	145,000	145,000		45,000	Museums -	
Castles and Tourism	<b>°</b>	15 mandate.	190,000	170,000	143,000	143,000	143,000	_	45,000	30,000 of savings	
Castles and rourism		Consolidation of								will not be	
		tourism and culture								achieved. Green	
		offer throughout the								Screen savings of	
		_								10,000 and 20,000	
		County through considering shared								conservation	
		services models;								income. The	
										Green Screens are	
		making attractions self-									
		sustainable and								not yet up and	
		income generation. This relates to the								running and they	
										will not generate that amount of	
		museum business plan								income within 1	
		and explores roll-out of								year. The	
		some community								conservation	
		ownership models.								income in the	
<del>10</del>											
Page 53										mandate was	
96										higher than agreed the total income	
										from conservation	
₩											
										was initially agreed as 30,000 not	
										50,000 not	
										museums are	
Strategic	26	The Accommodation	100,000	100,000	100,000	100,000	100,000	-	-	Achieved	
Property		Working Group is now	•	ŕ	ŕ	,	·				
Review (phase 2)		charged with reviewing									
(11111111111111111111111111111111111111		all property usage with									
		the aim of minimising									
		the costs and releasing									
		any property that can									
		be made surplus.									
		'									

Community Hubs &	28	Continuation of 2014- 15 mandate. Reducing	250,000	125,000	125,000	125,000	125,000	125,000	-	"Forecast overspend of
Contact Centre		staffing costs £85k,								£10,000 is mainly
		improved management								due to higher than
		of green spaces £40k								anticipated
										employee costs,
										this has been
										partly off set by a
										reduction in
										supplies and
										services
										expenditure where
										possible. Increase
										staffing costs are
										due to the delayed
										implementation of
										the of the
										Community Hubs
										restructure the
										mandate savings
										of £250k related to
										a full year saving
										where as it is only
<del></del>										possible to
φ										achieve 6 months
Page 54										of reduced costs.
1										The community
<u>¥</u>										Hubs are likely to
T										achieve savings
										from September
										2015." This
										outturn includes
ICT	31	Staffing efficiencies,	250,000	130,000	140,000	138,000	150,000	-	100,000	Savings mandate
		integrate enterprise								31 - SRS have
		agreement, reduce								achieved their
		supplies and services								150k saving. The
		budget								100k savings that
										were to be

Planning Income	40a	To reduce budget requirement in a number of areas through a range of actions including Management restructure, increased income generation, removal of part of a	24,000	24,000	24,000	24,000	24,000	-	Fully achieved	Low
Market Income	41a	Increased Market Income generation	70,000			37,000	41,855		The section has been unable to deliver the mandate saving of £50k for increased income, part of the savings mandate had been delivered through a reduction in Advertisement and the processes outlined in Alternative Delivery Plan (agreed by cabinet 2nd Dec) – 50k achievable Cease all repair and maintenance work to asset portfolio.	

1,392,983	1,024,983	974.983	1,014,983	1,046,728	125,000	221,255
1,002,000	1,027,000	J1 <del>T</del> ,JUJ	1,017,000	1,070,720	120,000	ZZ 1,ZJJ

CHIEF EXECUTIVE'S UNIT &		Caudinana	Couring	Value of	Value of	Value of	Value of	Dalawad	Condinana	A	Dial- of
Budget proposals 2015/16	Mandate No.	Savings Mandate Narrative	Saving included in 2015/16 Budget	Value of Saving Forecast at Month 2 £s	Value of Saving Forecast at Month 6 £'s	Value of Saving Forecast at Month 9 £'s	Value of Saving achieved at Outturn £'s	Delayed savings £'s	Savings not achievable £'s	Assessment of progress	Risk of current forecast saving NOT being achieve ( High Medium
OPERATIONS											1.140
Home to School Transport - fundamental review of policy	14	Continuation of 2014- 15 mandate. Fundamental policy review to nearest school, and more zealous application of free school travel criteria.	101,000	0	72,000	101,000	101,000	0		£72k from mandate has been found by reducing the post 16 grants awarded. £30k achievable by other means through a reduction in the fuel budget to reflect reduced diesel prices.	Low

Facilities -	45	Continuation of 204.4	100.000	10.000	10.000	100.000	100.000	0	^	Duilding Classis	
	15	Continuation of 2014-	100,000	10,000	10,000	100,000	100,000	0	0	Building Cleaning	
transfer functions		15 mandate. Engaging								£50k mandate	
to other providers		with town and								saving has been	
		community councils,								partly achieved	
		friends clubs to take on								through transfer of	
		service related costs -								public	
		Linda Vista, Bailey								conveniences to	
		Park, Public								town councils the	
		Conveniences								remaining	
										proportion of the	
										saving has been	
										achieved through	
										the alternative	
										delivery plan ".	
										Waste - "Also	
										there is £40k	
										resulting from the	
<del>Page 57</del>										shortfall on	
<b>&amp;</b>										additional external	
<b>T</b>										income budget, (	
σ										£50k in 14-15 and	
7										a further £50k in	
										15-16 was	
										introduced). We	
										have secured an	
										additional £60 of	
										this increase, but a	
										pressure still	
										remains." £90k	
										achievable	
										A reduction in	
										grounds and	
Transport	25	Rationalisation of	62,000	62,000	62,000	62,000	62,000	0	0	Saving fully	Low
Rationalisation		transport services	02,000	02,000	02,000	02,000	02,000		0	achieved	LOW
เงิดเบาเลเเอลเเปน		transport services								aornovoa	

Cost neutral	36	Cleansing service	270,000	184,000	184,000	270,000	270,000	0	0	There are two
waste service		efficiencies £50k,	_: 0,000	,	,	0,000	0,000	· ·		mandates that will
		Trade waste recycling								not be fully
		£40k, Grey and Nappy								achieved in 15-16.
		bag changes £180k								£86k on mandate
										36 "Route
										Optimisation",
										transport leasing
										costs build into the
										saving but we own
										the vehicle that we
										reduced from the
										fleet and therefore
										no leasing savings
										could be acheived.
										Also, the mandate
										originally cut 6
										FTE posts, but
										only 5 FTE posts
										could be cut. Also
										there is £40k
										resulting from the
										shortfall on
<del>10</del>										additional external
Φ										income budget,
<del>@</del>										(Mandate 15
<del>Page 58</del>										above, £50k in 14-
<b>φ</b> ΄										15 and a further
										£50k in 15-16 was
										introduced). We
										have securred an
										additional £60 of
Waste Management	37	Landfill cost reduction	250,000	250,000	250,000	250,000	250,000	0	0	Forecasted to be
- Project Gwyrdd	_									fully achieved
Waste Mgt - Efficiency &	37a	Staff Restructuring	50,000	50,000	50,000	50,000	50,000	0	0	Achieved -
Realignment										Grounds
										Vacancies

	Waste Mgt - Modernising Trade Waste Services	37b	Modernising Waste Collection Services	50,000	50,000	50,000	25,000	50,000	25,000	0	£15K were generated through the sale of trade recycling bags and £10k from the introduction of waste transfer notes. The £25K has been mitigated through fuel and superann contributions.	
	Waste Mgt - Collection changes, Grey bags and nappies	37c	Coolection Changes to Waste Services	180,000	180,000	180,000	180,000	180,000	0	0	Achieved	
Page 59	Highways	41	Staffing reduction £162k, materials and plant reduction £70k, procurement, stores and fuel savings £50k, trading account savings £113k, additional advertising and skip income £55k	450,000	425,000	400,000	400,000	400,000	50,000	0	No advertising savings achieved as previously reported - this shortfall has been found through other means.	Low

TOTAL 1,513,000 1,211,000 1,258,000 1,438,000 75,000 0

CHIEF EXECUTIVE'S UNIT											
Budget proposals 2015/16	Mandate No.	Savings Mandate Narrative	Saving included in 2015/16 Budget	Value of Saving Forecast at Month 2 £s	Value of Saving Forecast at Month 6 £'s	Value of Saving Forecast at Month 9 £'s	Value of Saving achieved at Outturn £'s	Delayed savings £'s	Savings not achievable £'s	Assessment of progress	Risk of current forecast saving NOT being achieved ( High / Medium /
Democracy and Regulation Services	40a	To reduce budget requirement in a number of areas through a range of actions including Management restructure, increased income generation, removal of part of a vacant post and reduction in mileage budget.	85,000	85,000	85,000	85,000	85,000	-	-	Achieved	Low

85,000

85,000

85,000

0

0

85,000

85,000

# Strong Communities Select Committee Portfolio Position Statement at Outturn (2015/16)

## **Head of Operations Commentary**

The Operations Directorate outturn has continued to evidence the steadily improving situation of the previous 3 monitoring reports. It is gratifying to be able to report an underspend of £397,000 to contribute in part to the overall underspend situation.

Despite the exception of gales and flooding over Christmas and new year the winter weather has proved quite mild, which has mitigated some of the traditional volatility around winter maintenance. Notable in the underspend was the net additional contributions from Highways and Grounds maintenance external income and car park income. (However the reliance on Highways income will need to be to a lesser extent going forward following anticipated changes to the financial regime affecting trunk road agency work). Waste modelling continues to benefit from clarity on recycling costs (post tender) together with fuel saving contributions. Whilst still in overall deficit, the PTU position is significantly affected by historic savings that have not been made previously. This is addressed in the 2016-17 budget process so shouldn't prove as significant an issue going forward. But irrespective of this, the service has also made an improvement on quarter 3 activity, consequential to continued effect of retendering previously reported previously and savings in fuel costs. Schools catering and property maintenance also exhibited an adverse situation, the former being much less than the deficit levels inherited when the service came to Operations. The latter being significantly affected by restrictions on the extent of capital recharges and the amount of advice/support to Future schools programme garnered from outside the Council. These will continue to be areas of focus for 2016-17 but encouragingly the degree of overspend in both areas combined is still less than the overall saving achieved in relation to office accommodation costs by the Directorate.

#### 1. Revenue Outturn Forecast

1.1 The combined budget and outturn forecast for this portfolio is

Strong Communities Service Area	Budget @ Month 9	Budget Revision Virements	Budget @ Outturn	Actual Outturn	Variance @ Outturn	Variance @ Month 9	Variance @ Month 6	Variance @ Month 2	Actual Movement Months 9 to Outturn
	£000's	£000's	£000's	£000's	£000's	£000's	£000's	£000's	£000's

Chief									
Executive's	7,001	0	7,001	6,634	(367)	(192)	(31)	(120)	(175)
Operations	16,308	(92)	16,216	15,819	(397)	(160)	339	634	(237)
Corporate	18,215	0	18,215	18,021	(194)	(100)	(61)	63	(94)
Appropriation	7,152	92	7,244	7,463	219	146	(328)	(248)	71
Financing	(148,376)	0	(148,376)	(149,477)	(1,101)	(923)	(752)	(593)	(178)
Total Strong Communities Select	(99,700)	0	(99,700)	(101,544)	(1,844)	(1,229)	(833)	(264)	(615)

## 1.2 The most significant over and under spends are

Strong Communities Service Area	Overspend £000's	Underspend £000's	Actual Movement Mth's 9 to Outturn (Positive)/ Negative £000's	Commentary on Outturn
<b>CEO</b> Benefits		181	(114)	The underspend is from £111k saving against housing benefit payments, 43k additional grant income, 21k in year saving for administration costs and a 6k underspend against the Discretionary Housing Budget (DHPs). The under spend has increased by 114k predominately due to changes in the Housing Benefit that has been awarded over the period.
Council Tax	38		17	25k relates to redundancy costs, 36k shortfall in summons income which is offset by 8k reduction in

				bad debt provision, 6k staff vacancies, 5k from reduced supplies and services expenditure and 4k additional income for NDR Admin.
Systems and Exchequer		28	0	16k from vacancies, reduced transport costs of 6k and reduced system costs of 6k.
Audit		21	(12)	Under spend due to vacancy savings and general restriction on supplies and services savings.
Corporate and Democratic Services		9	0	Savings from vacancies of 15k, the introduction of Modgov resulted in savings of printing and photocopying of 21k offset by increases in professional fees 27k
Elections		50	(28)	Extra income from cabinet office grants of 26k, savings in printing, postage and subscription costs 24k
Legal and Land Charges		18	(1)	Savings achieved mainly through vacancies and additional income
Public Protection		58	(22)	Increased income in public health 28k and commercial services of 21k and savings in professional fees and transport of 9k
Policy & Partnerships		40	(15)	19k relates to reserve funding of Digital media designer which needs to be carried forward into 16/17, 47k relates to extra grant funding (LSB and Afghan relocation) offset by inability to meet income target in communications of 16k and increased costs of 10k relating to the Modern Government project and compliance with the Welsh Standards legislation.
Total CEO	38	405	(175)	Net Underspend (367)

OPERATIONS				
Service	Overspend £000's	Underspend £000's	Actual Movement Mth's 9 to Outturn (Positive)/ Negative £000's	Commentary on Outturn
Operations – Highways		354	(44)	Restrictions were placed on essential spend to meet the target set by the departmental recovery plan, additional income from SWTRA for non-scheduled task and emergency works, and increased income from fixed penalty notices on street works.
Operations – Fleet Transport		79	(61)	Additional car parking income through increased usage and increased income from the Green Car Scheme as numbers of staff using the scheme has increased.
Operations – Passenger Transport Unit	99		(87)	The budget assumed ALN transport savings of 150k but they have proven unachievable. Offsetting savings have been achieved through holding vacancies, reduction in transportation costs and season tickets.
Operations – School Catering	23		(18)	Increased costs to comply with Healthy Eating in Schools Agenda and a reduction in budgeted meals
Operations – Property Services	68		(61)	A reduction in fee income generated from capital projects.
Operations – Accommodation costs		124	35	Maintenance costs for Magor and Usk are underspent mainly due to reduced costs as buildings are relatively new.
Operations – Waste and street scene		30	1	40k over spend in Raglan Training Centre, where there has been a fall in demand offset by additional income of 70k in Grounds Maintenance because

				income expectations as listed in the recovery plan have now materialised.
<b>Total Operations</b>	190	587	(237)	Net Underspend (397)

Corporate Services	Overspend £000's	Underspend £000's	Actual Movement Mth's 9 to Outturn (Positive)/ Negative £000's	Commentary on Outturn
CORPORATE				
Audit Commission Fees (Certification Grant Claims)		(42)	(7)	Mainly savings in relation to the auditing of grant claims and statutory inspection fees
Gwent Crematorium		(50)	(48)	Increased income from activity at the Gwent Crematorium
Early Retirement Pension Costs	202		36	Additional cost of redundancies notified in latter part of 2015/16
Indirect revenue Gains		(138)	(41)	Rate rebates from MCC Properties
Insurance Settlement Expenditure		(95)	(2)	Insurance settlement claims predicted to be lower due to reduced claims activity
Insurance Premium Payment(Direct)		(98)	(70)	Based on reduction in premium costs as a result of the tender completed in September 2015.
Other Corporate	27		38	See Appendix 11 for further details
Total Corporate	229	423	(94)	Net Underspend (194)

APPROPRIATIONS				
Attributable Costs - Fixed Asset Disposal		(95)	(69)	The balance on this budget is requested as slippage into 2016-17 on sales as yet uncompleted
Interest Payable and Similar Charges		(368)	(405)	Underspend due to reduce borrowing requirement in 2015-16 than budgeted
Charges Required Under Regulation		(241)	0	There is a balance of capital receipts available and this will achieve a saving on MRP payments due.
Interest and Investment Income		(114)	(64)	Reduction in impairment relating to the Heritable investment not included in M9 forecast
Net Contribution from Reserves	1,037		609	Estimated net draw from Reserves for approval by Cabinet 8 <sup>th</sup> June 2016
Total Appropriations	1,037	818	71	Net overspend 219
FINANCING				
Council Tax		909	(159)	Surplus due to projected better Council Tax Collection rates as a result of the increased Council Tax base.
Benefit Support		191	(19)	The outturn reflects the current commitments within the system. As caseloads continue to reduce,
Total Financing		1,101	(178)	Net Underspend (178)

<sup>1.2</sup> Please see Appendix 9,10,11,12 and 13 for further analysis of the directorate expenditure at Outturn.

# 2. 2015-16 Savings Progress

2.1 The savings required by the 2015-16 budget mandates have not been fully secured.

Operations Budgeted savings were £1,513,000 at Outturn. Of the remaining savings, £75,000 are delayed until the 2016/17 financial year and none were unachievable.

Chief Executives budgeted savings were £85,000. These have all been achieved.

Man. No.	Mandate Description	Target Savings	Actual Savings Achieved	Delayed Till 2016/17	Unachievable	Actual Savings Variance Since Month 9
		£'s	£'s	£'s	£'s	£'s
	STRONG COMMUNITIES					
14	Home to School Policy Changes	101,000	101,000	0	0	0
15	Facilities - Transfer functions to other providers	100,000	100,000	0	0	0
25	Transport Review and Rationalisation	62,000	62,000	0	0	0
36	Cost Neutral Waste Service	270,000	270,000	0	0	0
37	Project Gwyrdd	250,000	250,000	0	0	0
37a	Waste Mgt - Efficiency & Realignment	50,000	50,000	0	0	0
37b	Waste Mgt - Modernising Trade Waste Services	50,000	25,000	25,000	0	0
37c	Waste Mgt - Collection changes, Grey bags and nappies	180,000	180,000	0	0	0
41	Highways	450,000	400,000	50,000	0	0
	Total Operations	1,513,000	1,438,000	75,000	0	0

	CHIEF EXECUTIVES'					
40a	Democracy & Regulation	85,000	85,000	0	0	0
	Total CEO	85,000	85,000	0	0	0

# 2.1.1 Please see Savings Mandate Appendix SM for further details on savings

Budget Mandates  Progress and Next Steps at Outturn									
Mandate RAG	Savings Progress at Outturn	Next Steps	Туре	Year-end target	Achieved	Variance	Owne		
Home to School Transport  Current status Trend since last report	Continuation of 2014-15 mandate. Fundamental policy review to nearest school, and more zealous application of free school travel criteria.  Post 16 travel grant removed Green  Removal of the non-statutory element of travel grants to post 16 students by July – Green  Increase in post 16 charging – achieved increase in costs in 14/15, however the 29k target for the financial year 15/16 will not be delivered as already budget savings already realised.  Transport Policy currently on hold.	Consultation on the transport policy is currently on hold and consequently the current budget was insufficient to operate the current 'home to school transport policy'.  A pressure mandate was submitted and subsequently awarded for the financial year 2016/17 to address budget deficit for the service.	Income Savings Total	0 101,000 101,000	0 72,000 72,000	0 29,000 <b>29,000</b>	Roger Hoggins/ Richard Cope		

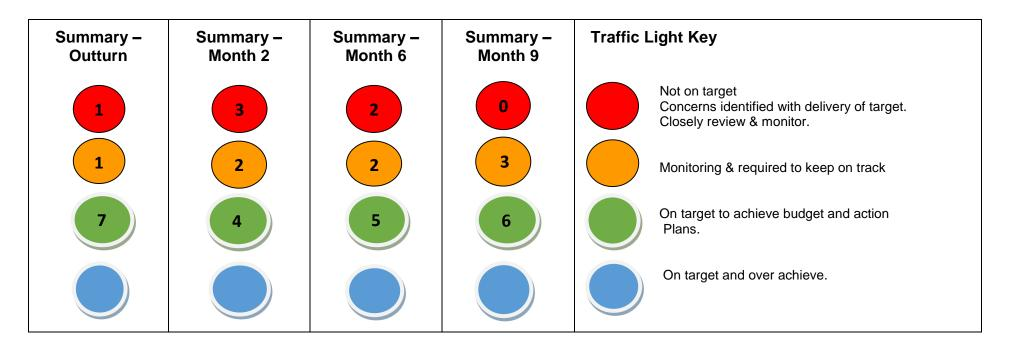
	There is currently no progress on change of policy on statutory distances and pick up points due to members exploring other options.  Alternative Delivery Plan (agreed by cabinet 2 <sup>nd</sup> Dec) - £30k achievable  A reduction in the fuel budget to reflect reduced diesel prices.  The savings within the alternative delivery plan have been achieved at outturn.	Alternative Delivery Plan revised budget –based on variance reported on mandate at month 6.	Total	29,000	29,000	0	
Mandate 15 *  Pracilities - transfer functions to other providers  Current status  Trend sin	2014/15 mandate*  Building Cleaning / Community Services Engaging with town and community councils, 'friends of' and clubs to take on service related costs. Considerable work has already been undertaken e.g Linda Vista, Bailey Park, public conveniences. 15/16  Activities during 2015/16 have been challenging. We will not achieve full year savings on this for 2015/16. PC Cleaning - Overspend mainly due to delayed implementation of the mandate saving - transferring public conveniences to town councils".	Mandate B21 has been included in the budget proposals for the financial year 2016/17.  Engagement with the community and town councils commenced on October 2015 and further consultation is scheduled.  Will remain red with the limited savings until end of the year.	Income Savings Total	100,000 0 100,000	10,000 0 10,000	90,000 0 <b>90,000</b>	Roger Hoggins

	Alternative Delivery Plan ( agreed by cabinet 2 <sup>nd</sup> Dec) - £90k achievable on variance reported at month 6. A reduction in grounds and highways, fuel and manpower budget (45k/45k split respectively)  The alternative delivery plan was fully delivered at outturn.	Alternative Delivery Plan – based on variance reported against original mandate at month 6.	Total	90,000	90,000	0	
Fleet Rationalisation  Current status  Trend since last report	The savings for this mandate were being achieved from the reduction of fleet vehicles across the authority.  This fleet reduction was implemented. The restructure element due to protection of employment policy did not achieve 100% of the targeted savings, however the shortfall was made from other savings within the service.  There are other operational opportunities currently being considered:-  ICT 22 – the connected worker project is currently being trialled.  ICT 13– the pool car booking system – this has not progressed due to financial investment requirements.	No next steps for fleet reduction as complete.  Continue to review the 2 ICT projects.	Income Savings Total	0 62,000 62,000	0 62,000 62,000	0 0 0	Debbie Jackson

Waste Services Current status Trend since last report	The mandate is about re-aligning the service in order to be as customer focused and efficient as possible. To reduce duplication of services which provide clarity on responsibility and service delivery. To remove duplication and harmonise working practices.  Vacancies have been deleted therefore savings have been fully achieved at outturn.	No relevant Next Steps	Income Savings Total	0 50,000 50,000	0 50,000 50,000	0 0 <b>0</b>	Rachel Jowitt
Mandate 37b Trade Waste Current status Trend since last report	Modernising Trade Waste Services This has 2 elements:- The introduction of trade waste recycling and realignment of 2 schedule changes.  As at outturn £15k has been generated through the sale of trade recycling bags Initially it was anticipated that this would increase as businesses replenished stocks In addition £10,000 income generated for administrative charge for issuing new Duty of Care/Waste Transfer Notice	Continue to review operational impact.	Income Savings Total	40,000 10,000 50,000	25,000 0 25,000	15,000 10,000 <b>25,000</b>	Rachel Jowitt

Mandate 37c  Grey bag & nappy collection.  Current status  Trend since last report	This mandate relates to the removal of the free supply of grey refuse bags and the removal of the hygiene/ nappy collection.  The mandate has been fully delivered at outturn.	Continue to review as still early stages. No other next steps relevant.	Income Savings Total	0 180,000 180,000	0 180,000 180,000	0 0 <b>0</b>	Rachel Jowitt
Mandate 40a  Democracy  Current status  Trend since last report	This mandate purpose was to reduce the budget requirement in a number of areas through a range of actions including:  Management restructure – Green. Increased income generation – Green Removal of a vacant post – Green Reduction in mileage budget – Green All action plans delivered in order to achieve the savings.	In relation to budget delivery no next steps  Non budget Service improvements.	Income Savings Total	24,000 85,000 109,000	24,000 85,000 109,000	0 0 <b>0</b>	Tracy Harry

Mandate 41							
Current status  Trend since last report	This mandate was made up of both savings and income generation:-  Employee restructure – Green Material savings – Green Plant saving – Green. Re-negotiating with sub-contractors – Green Additional income from skips & scaffolding – green. Operational fuel, stores & procurement savings - Green. Commercial advertising – Red.due to problems with planning.	Savings - on target to be delivered. Income – The service have encountered planning problems with the installation of signs on the highway, delaying the opportunities to income generate.	Income Savings Total	55,000 395,000 450,000	5,000 395,000 400,000	50,000 0 <b>50,000</b>	Roger Hoggins



-	U
2	פֿע
	D
-	75

Mandate Summary	RAG Outturn	RAG Month 2	RAG Month 6	RAG Month 9
14 Home to School Transport				
15 Facilities				
25 Fleet Rationalisation				
36 Route Optimisation				
37a Waste Services				
37b Trade Waste				
37c Grey Bag & Nappy Collection				
40a Democracy				
41 Highways				

# **Capital Outturn Forecast**

The budget is separated under the following headings

STRONG COMMUNITIES	Actual Outturn £000's	Original Budget £000's	Slippage from 2014/15 £000's	Budget Virement or Revision £000's	Total Approved Budget @ Outturn £000's	Provisional Slippage carried Forward 2016/17 £000's	Adjusted Budget @ Outturn £'000's	Actual Variance To Budget @ Outturn £,000's
Fixed Asset Purchases from Revenue	272	0	0	272	272	0	272	0
Development Schemes Over £250k	11	0	11	0	11	0	11	0
Development Schemes under £250k - essential	370	0	373	410	783	(402)	380	(10)
Development Schemes under £250k	551	270	566	0	836	(205)	631	(80)
Infrastructure	2,754	2,112	671	1,392	4,175	(1,408)	2,767	(13)
IT Schemes – Infrastructure / Hardware	74	0	147	0	147	(72)	74	0
IT Schemes – Web Related	0	0	35	0	35	(35)	0	0
Low Cost Home Ownership	77	0	33	156	189	(112)	77	0
General Maintenance Schemes	208	201	145	0	346	(138)	208	0
Renovation Grants	647	600	54	0	654	(7)	647	0
Section 106	420	0	705	479	1,184	(716)	468	(48)
Specific Grant Funded	381	0	0	391	391	0	391	(10)
Property Maintenance Schemes	873	893	200	(43)	1,051	(147)	904	(31)
Grand Total	6,637	4,486	2,940	2,648	10,073	(3,243)	6,831	(193)

Further details of all the schemes are contained in the appendix 5C.

**APPENDIX** (links to Hub)

This page is intentionally left blank

# **Economy & Development Select Committee Portfolio Position Statement Outturn (2015-16)**

**APPENDIX 3** 

#### **DIRECTOR'S COMMENTARY**

The service exhibited a £70k underspend prior to consideration of deferred reserve funding and additional contributions made to reserves. The most significant aspect of reserve funding deferred reflects Eisteddfod facilitation. It has always planned to be a multi-year funding consideration with more significant expenditure elements being incurred in the year the Eisteddfod takes place. Also the extent of community fundraising in relation to Eisteddfod is such to allow a review of reserve funding demands and £130,000 previously caveated reserve funding will not be required going forward into 2016/17. Similarly an underspend of £130k reserve funding to support people and organisational development work, has effectively enabled the absorption of the net cost of our contribution to due diligence works required for the Circuit of Wales scheme, without additional pressure on reserve levels.

The Directorate has also responded to significant upheaval during the year with regard to significant mandated saving delivery and re-engineering of services, having incurred and pleasingly absorbed in full the effect of £562,000 redundancy costs without any additional call on reserve funding being necessary. This is especially important given the scale and nature of the demands placed on the service – both in terms of increased cost efficiency and additional income generation – and the implementation of significant service redesign in Community Hubs and Community Learning and introduction of significant legislation in Planning and Housing.

Looking forward, continuing cost pressures remain around markets, leisure, museums and culture, and whilst we are generating more income than ever – it remains insufficient in meeting annually uplifted targets. This reflects some of the issues we're experiencing whereby the current service formats, mean we have saturated the markets available to us and without considerable capital investment - it is not feasible to charge premium rates. This position which will not change as things currently stand, is now of the rationale underpinning exploration of alternative delivery vehicles and the Future Monmouthshire programme.

Achieving this outturn against a very unstable backdrop and increasingly challenging targets is very pleasing. It is entirely down to the exceptional abilities, willingness and efforts of the many brilliant teams and individuals who work so tirelessly and enterprisingly to maintain local services in our county.

1.1 The combined budget and outturn forecast for this portfolio is

Economic & Development Service Area	Budget @ Month 9	Budget Revision Virements	Budget @ Outturn	Actual Outturn	Variance @ Outturn	Variance @ Month 9	Variance @ Month 6	Variance @ Month 2	Actual Movement Months 9 to Outturn
	£000's	£000's	£000's	£000's	£000's	£000's	£000's	£000's	£000's
Community led Delivery	2,388	0	2,388	2,266	(122)	97	340	138	(219)
Commercial and People Development	4,032	0	4,032	3,980	(52)	(117)	127	100	65
Enterprise Management	397	0	397	412	15	5	10	0	10
Development Planning	911	0	911	691	(220)	(150)	(150)	0	(70)
Tourism, life and Culture	2,412	0	2,412	2,721	309	187	274	100	122
ENT Select	10,140	0	10,140	10,070	(70)	22	601	338	(92)

1.2 The most significant over and underspends are:

E&D Service Area	Overspend £000's	Underspend £000's	Actual Movement Mth's 9 to Outturn (Positive)/ Negative £000's	Commentary on Outturn
Asset Management	54		(42)	Redundancy costs of 25k, inability to achieve income targets for PV schemes 83k, inability to meet increased income targets for Markets of 108k offset by increased Cemeteries income 76k and savings on reduced maintenance, professional fees and vacancies of 85k
Community Education	147		(31)	Redundancy costs of 96k, additional costs of 65k arising from the delay in implementing the restructure.
Community Hubs	381		(6)	Redundancy costs of 374k and reduced supplies and services spending of 6k to mitigate overspending
Eisteddfod		502	(72)	Reserve funding not required until 2016/17 financial year
Housing		184	(70)	Savings from one off grant funding, a reduction in expenditure against B&B accommodation and through increasing occupancy levels in Lodging Schemes
Whole Place		18	2	Savings from vacancies
Business Growth & Enterprise	21		44	Costs of 110k for Circuit of Wales which is reserve funded offset by 62k underspending on RDP which is to be carried forward, 14k reserve funding for Innovation and marketing which will not be used in 2015/16 and other minor savings
Innovation		184	(31)	130k reserve funding will not be called on in 15/16 and savings of premises costs of 27k and restricted expenditure on supplies and services giving further savings of 27k
People Services	86		111	45k additional software costs, 11k agency fees and 30k termination agreement
ICT Technology	25		(59)	Inability to achieve 100k savings that were to be achieved through in-house software development offset by 49k reserve funding which will not be called on in 15/16 but needed in 16/17 and 26k savings from restricting expenditure on supplies and services

Enterprise Management	15		10	Inability to find vacancy factor, full year impact of 15/16 pay award and other minor increases in supplies and services
Development Management		56	(56)	Underspend on professional fees due to reduced number of public enquiries
Development Plans		164	(14)	Additional income 65k and reduced call on LDP reserve £100k which will need to be carried forward into 16/17
Museums and Cultural services	198		164	122k relates to Outdoor Education which will be fully recovered by reserve funding, Green screen savings of 10k and budget mandate savings of 20k from conservation income have not been achieved, further reductions in income of 39k and additional pension costs of 7k.
Leisure Services	12		1	ADM costs of 9k and redundancy costs 18k which will be reserve funded. Budget included pressure arising from closure of Monmouth Pool of 150k which will not be required in 15/16 offset by 20k budget vired to children's service but could not be found, caretaking costs of 15k, 3G pitch issues of 45k, income on 3G pitch of 15k, loss of free swimming grant of 30k and additional staff costs of 30k
Tourism	99		(45)	87k historic underfunding of Caldicot castle, additional staff costs of 72k offset by staff vacancies in Countryside and Rights of way of 60k
TOTAL	1,038	1,108	(92)	Net Total (70)

<sup>1.2</sup> Further analysis of Economic and Development Select Expenditure can be found in Appendix 8

## 2015-16 Savings Progress

The savings required by the 2015-16 have not been secured.

Enterprise budgeted savings were £1,046,728 at Outturn. Of the remaining savings £125,000 are delayed and £221,255 were unachievable.

Man. No.	Mandate Description	Target Savings £'s	Actual Savings Achieved £'s	Delayed Till 2016/17 £'s	Unachievable £'s	Actual Savings Variance Since Month 9 £'s
	ECONOMY & DEVELOPEMNT					
1	Dev of Leisure & Outdoor services	420,983	390,983	0	30,000	0
2	Collaboration of Housing services	55,000	55,000	0	0	0
5	Sustainable Energy Initiatives	33,000	14,890	0	18,110	14,890
6	Museums, Shirehall, Castles & Tourism	190,000	145,000	0	45,000	0
26	Property Review	100,000	100,000	0	0	0
28	Community Hubs & Contact Centre	250,000	125,000	125,000	0	0
31	ICT Savings	250,000	150,000	0	100,000	12,000
40	Planning income	24,000	24,000	0	0	0
41a	Market Income	70,000	41,855	0	28,145	4,855
	TOTAL ENTERPRISE	1,392,983	1,046,728	125,000	221,255	31,745

<sup>1.3</sup> Further detailed analysis of Savings mandates are contained with Appendix SM

## **Budget Mandates**

## **Progress and Next Steps at Outturn**

including Recovery Plan actions agreed by Cabinet 2nd December 2015

Mandate RAG	Outturn position	Next Steps	Туре	Year-end target	Achieved at outturn	Variance	Owner
Mandate 1 Leisure.  Trend since last report	Leisure centre staffing remodelled £115k, admin and clerical review £66k, support services review £20k, reduction in caretaking provision in Abergavenny £15k, outdoor education reduction £25k, leisure supplies and service £25k, increased income through fitness and sport offer £155k.  Restructure process complete.  All departments have individual service plans.  All plans tracked and monitored by the individual service area.  Full ownership of delivery by individual teams. 15k Caretaker savings will not be achieved as the school failed to invoice until 15-16. Consequently the full years charge in this year.	Continue to review the 3G pitch project and review its income generation targets.  Review business plans for swimming and fitness to ensure mitigating pressures for 16/17 onwards.	Income Savings Total	155,000 265,983 420,983	135,000 250,983 385,983	20,000 15,000 <b>35,000</b>	Ian Sander

	Alternative Delivery Plan (agreed by cabinet 2 <sup>nd</sup> Dec) - £35K achievable from the variance reported at Month 6.  Delayed Lighting installed at the 3G pitch resulted in only partial income being reached against alternative delivery plans amounting to £5K.  Increase in swimming income was not achieved.	Alternative Delivery Plan based on variance reported against original mandate at Month 6	Total	35,000	5,000	30,000	
Mandate 2 Thousing Courrent status Trend since last report	Commercialisation of the care line service.  The number of clients at 1st April 2016 was 771. For Q4, the number of new clients was lower than the previous 3 quarters, resulting in a net fall in clients. Nevertheless, the mandate target for the financial year 2015/16 was achieved at outturn.	Continue to drive marketing plan and bespoke marketing campaign being developed with Communications Team. Future intentions include to further develop the website and link in with key dates/events eg engagement forums; legislation changes.	Income Savings Total	25,000 30,000 55,000	25,000 30,000 55,000	0 0 0	lan Bakewell
	Joint housing solutions service with TCBC.  Year 1 and current position is currently being reviewed and evaluated. Report scheduled for Adult's Select committee on the 21st June	Investigate new equipment options and re-visit the scope for Careline to support Social Care priorities eg: implementation of 'Canary' assessment tool.					
	Expansion of shared housing scheme & B&B reduction.	Key issue continues to be the typical number of clients					

ą
age
86
]

Expansion of the Shared Housing Scheme has continued. As at the 21st April, there are 55 units. B&B placements during the financial year have increased, however costs have decreased as a result in average stay times.

· Management restructure.

The staffing restructure took place in line with planned timeline.

leaving the service due to age related reasons, however potential younger customers will be attracted into the service with the introduction of new equipment, thus increasing income generating opportunities.

Priority going forward into 16/17 is to evaluate the impact and benefit of the Joint Housing approach, engaging with private landlords to facilitate discharging the homeless prevention duty and developing a private leasing model.

Mandate 5 * Sustainable Energy Initiatives  Current status Trend since last report	Mandate in 2014/15 & 2015/16 financial year Investing in biomass boilers, solar farms and reduction in Carbon Commitment.  Expected income targets not achieved.  Solar Farm Cabinet report approved 15 July 2015  - New Rooftop solar projects have generated additional revenue in line with our projections Government policy changes to the tariff render further rooftop installations unlikely Impact of Tariff changes upon Solar	Additional revenue streams for 2015/16 were lower than originally forecasted due to a combination of delays and changes to funding. FIT and RHI tariff reductions will affect existing installations yet to be completed and / or registered, while impending cuts have rendered new projects unviable until further review, resulting in the variance at Month 6 on original mandate target.	Income Savings Total	0 33,000 33,000	0 0 0	0 33,000 <b>33,000</b>	Ben Winstanley
87	Farm project is being reviewed.  - Biomass installed at Cross Ash operational and generating heat.  Alternative Delivery Plan (agreed by cabinet 2 <sup>nd</sup> Dec) - £33K achievable.  Aim to increase income target on rental portfolio and reduce expenditure on repairs and maintenance. Increase income and reduced expenditure relating to the solar farms has led to the section being able to deliver £14,890 of the Alternative Delivery Plan at outturn.	Alternative Delivery Plan – based on variance reported against original mandate at month 6.	Total	33,000	14,890	18,110	

#### Mandate 6 **Museums & Castles** Fully integrate cultural services, tourism Museums – 30k of savings Income 81,000 51,000 30,000 lan Current status Trend since last services and attractions within tourism, will not be achieved. Green Saunders report leisure and culture section. Maximise Screen income of 10k and synergies & achieve a sustainable long 20k conservation income. 109,000 94,000 15,000 Savings The Green Screens have yet term business footing. to be utilised. The conservation income in the 190,000 Total 145.000 45.000 mandate was higher than Income generation target for 15/16 agreed the total income from Weddings – Amber conservation was initially agreed as 30k not 50k, the Countryside savings - Green museums are looking at other ways to raise this Savings from Volunteers - Red income but the additional Income made by fundraiser – Green. 20k will not be achieved this Fundraiser in place. vear. Castle - Achieving in year Income from learning – Green. savings of 9k but reporting total overspend of 100k due Savings from shared service model at to historic budget Chepstow TIC - Red, assumptions and savings Income from green screen - Red from 14-15 of 20k. Tourism – 15k savings not Income from rental of Abergavenny Red achievable. The use of Square window - Green volunteers is not available at the moment.

Page 89	Alternative Delivery Plan (agreed by cabinet 2 <sup>nd</sup> Dec*) - £30k achievable  Winter closure of Chepstow TIC and application of museums acquisition reserve for purchases made in year.  The TIC closed during the winter months which released some staff savings, however this was offset by additional staffing arrangements required to cover lone working for a period at the centre.  Following legal advice it has been advised that the acquisition reserve can only be used to fund the purchase of artefacts and not to off-set operational expenditure.  No movement since Month 9 forecast	Alternative Delivery Plan	Total	45,000	0	45,000	
Property rationalisation  Current status  Trend since last report	These savings were predicted on the need to reduce the operational portfolio and maximise revenue streams from our investment holdings. Revenue savings are largely accrued through the reduction in utilities costs, rates, repairs and maintenance. The Accommodation Working Group is charged with reviewing all property usage with the aim of minimising the costs and releasing any property that can be made surplus.  Rental of buildings – Green	The Accommodation Working Group continues to review all property usage and the delivery of the rationalisation plan. Disposal of Authorities Assets will be authorised through the normal Council process. Continue to work alongside agile working policy owner to explore further opportunities for greater agile working, and	Income Savings Total	20,000 80,000 100,000	20,000 80,000 100,000	0 0 0	Ben Winstanley

	Rates Savings on vacant buildings - Green Rental Grant reductions – Dedicated member of staff now responsible for this.	the potential reduction in office accommodation requirements. The overall Service area has fully achieved the mandate target at outturn.					
Current status Trend since last report	It's about delivering services in a different way and aligning them with the Whole Place philosophy. This will introduce major changes to how the library and one stop shop services are delivered.  We will create a hub in each town where face to face services will be delivered. The contact centre will sustain a reliable and informed first point of contact for people contacting us other than face to face.  Increase staffing costs are due to the delayed implementation of the Community Hubs restructure. The mandate savings of £250k related to a full year saving, however it was only possible to achieve 6 months of reduced costs as the community Hubs opened on the 5th October 2015." Delays in opening earlier were as a result of in internal processes.	15/16 No next steps  16/17 – (50K) The Abergavenny Hub Project plan requires continuous monitoring, updating and adjusting to reflect the project developments.	Income Savings Total	0 250,000 250,000	0 125,000 125,000	0 125,000 <b>125,000</b>	Deborah Hill- Howells

	It had been hoped that work would be sufficiently progressed at year-end to realise savings or income from the sale/licencing and commercialisation of FLO. However, delays have been suffered in progressing discussions with a market vendor as a result of a recent takeover of the vendor. As a result no saving has been achieved in 15/16.	Authority's social care app. As stated delays have been suffered in progressing discussions with a market vendor. It is anticipated that progress will be made during Q1 and Q2 of 16/17.					
Democracy  Current status  Trend since last report	This mandate purpose was to reduce the budget requirement in a number of areas through a range of actions including:-Management restructure – Green. Increased income generation – Green Removal of a vacant post – Green Reduction in mileage budget – Green All action plans delivered in order to achieve the savings.	In relation to budget delivery no next steps  Non budget Service improvements.	Income Savings Total	24,000 85,000 109,000	24,000 85,000 109,000	0 0 <b>0</b>	Tracy Harry

70.000

70,000

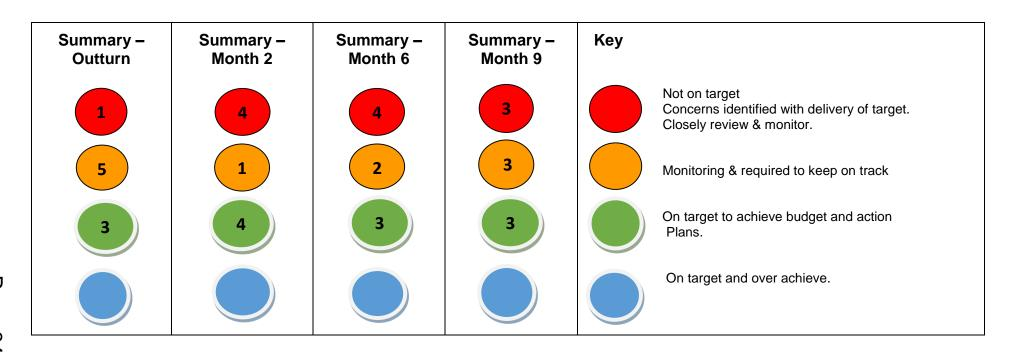
28,145

0

Ben

Winstanley

Mandate 41a



Mandate Summary	RAG Outturn	RAG Month 2	RAG Month 6	RAG Month 9
1 Leisure				
2 Housing				
5 Sustainable Energy Initiatives				
6 Museums & Castles				
26 Property Rationalisation				
28 Community Hubs				
31 ICT savings				
40a Democracy				
41a Abergavenny Markets				

# 2 Capital Outturn

A summary of this year's capital schemes are shown below: -

Economic & Development	Actual Spend @ Outturn	Original Budget	Slippage from 2014/15	Budget Virement or Revision	Slippage to 2016/17	Total Approved Budget @ Outturn	Actual Variance To Budget @ Outturn	Forecast Over / (Under) Outturn @ Month 9	Variance Since Month 9
	£000's	£000's	£000's	£000's	£000's	£000's	£,000's	£000's	£000's
Development Schemes Over £250k	86	0	527	23	(474)	77	9	0	9
Development Schemes Under £250k	0	0	0	30	(30)	0	0	0	0
Section 106	2	0	4	175	(177)	2	0	0	0
Grand Total E&D	88	0	531	228	(681)	79	9	0	9

This page is intentionally left blank

# Adult Select Committee Portfolio Position Statement Outturn (2015-16)

#### DIRECTOR'S COMMENTARY APPENDIX 4

The overall outturn position for the directorate is £1.2m after reserve funding adjustments, in line with our month 9 predictions.

In terms of the Adult division it is pleasing to deliver an under spend at year end of £204K. We need to recognise the significant achievements of managers and front line staff in meeting and exceeding budgets laid down to deliver an underspend at outturn.

We are on track and on a firm footing moving into 2016/17, but this has its own challenges with the pressures as a consequence of the demographic challenges within Monmouthshire, the SS&WB Act and delivery of the £1.2m savings mandate spanning 2016/17-2017/18.

#### 1. Revenue Outturn Forecast

1.1 The combined budget and outturn forecast for this portfolio is

Adult Service Area	Budget @ Month 9	Budget Revision Virements	Budget @ Outturn	Actual Outturn	Variance @ Outturn	Variance @ Month 9	Variance @ Month 6	Variance @ Month 2	Actual Movement Months 9 to Outturn
	£000's	£000's	£000's	£000's	£000's	£000's	£000's	£000's	£000's
Adult Services	6,382	0	6,382	6,274	(108)	(70)	(131)	(18)	(38)
Community Care	20,320	0	20,320	20,300	(20)	(52)	(56)	(107)	32
Commissioning	1,984	0	1,984	1,924	(60)	(15)	(7)	(4)	(45)
Resources & Performance	864	0	864	848	(16)	2	(1)	(28)	(18)
SCH Directorate	29,550	0	29,550	29,346	(204)	(135)	(195)	(157)	(69)

# 1.2 The most significant over and underspends are

Adult Select Service Area	Overspend Predicted £000's	Underspend Predicted £000's	Actual Movement Mth's 9 to Outturn (Positive)/ Negative £000's	Commentary on Outturn
Adult Transformation		(48)	9	Part funding from ICF has led to this underspend. A request has been submitted to transfer over to 2016/17 to fund scheme termination at the end of June 2016.
Management team		(123)	(20)	Due to vacancies and ICF funding of Direct Care team manager post
Direct Care		(110)	(39)	Combination of staff vacancies and increased income
Direct Residential Care	175		34	Mainly due to backfilling for staff sickness and secondments
Commissioning Strategy		(65)	(36)	Reduction in Diesel / contract costs and spare unit at Drybridge
Transition co-operative		(24)	0	Income from post secondments to Bridges Community project
Other		(9)	(17)	See Appendix 6 for full details
TOTAL ADULT SELECT	175	(379)	(69)	Net Total (204)

Further analysis of the Costs centres contained within the Adult Select Service areas can be obtained in Appendix 6.

## 1 2015-16 Savings Progress

At outturn, SCH are on track to meet our mandated savings as illustrated below: -

Man. No.	Mandate Description	Target Savings £'s	Actual Savings Achieved £'s	Delayed Till 2016/17 £'s	Unachievable £'s	Actual Savings Variance Since Month 9 £'s
	SOCIAL CARE & HEALTH					
24	Bright new futures	14,000	14,000	0	0	0
33	Sustaining Independent Lives in the Community	260,000	260,000	0	0	0
	TOTAL SCH	274,000	274,000	0	0	0

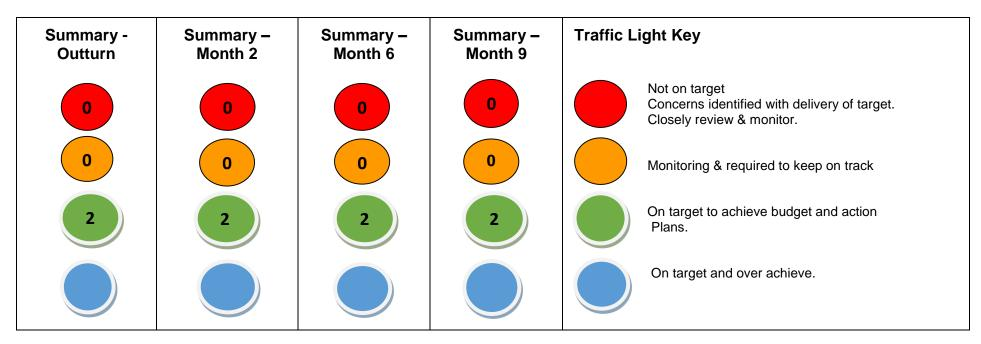
1.1 Further details on the savings mandates can be found in Appendix SM

## **Budget Mandates**

## **Progress and Next Steps at Outturn**

Mandate RAG	Savings Progress at Outturn	Next Steps	Туре	Year-end target	Achieved	Variance	Owner
Mandate 24 * Transition - Bright New Futures ( SC&H)  Current status Trend since last report	2014/15 mandate*  In 2014 we combined our Transitions Project Team within Bright New Futures Project. (based in Bridges)  This has established a shared service model.  No action necessary in relation to the mandate savings.  We continue to deliver savings with this partnership working.	Plan to review near the end of the five year project.  Review to include :-  Budgets  Service  Resource / secondments.  Etc	Income Savings Total	0 14,000 14,000	0 14,000 14,000	0 0 0	Julie Boothroyd

#### Mandate 33 Continue to review the 0 0 0 Julie Income **Adult Social Care** The service is continuing its journey on structures and workforce to Boothroyd 260,000 260,000 0 practice change and restructuring itself to Savings Trend since last establish the resource, meet future mandate savings with report knowledge and skills moving 260,000 260,000 0 Current status Total community links and innovative forward. approaches to domiciliary care, coupled with less reliance on admissions to residential care. Service transformation will The size of the saving is challenging, continue to evolve and however the service is working together as a approval sought as the whole team in order to continue to review its programme develops. performance in order to meet them. Continue to deliver and Change in practice will need to continue at ongoing evaluation of the pace and be significant, this will continue to DCM training and other take time. training that supports the workforce to change practice. All targets were fully achieved at outturn. Continue to capture and work 'Dementia care matters' training roll out with teams to further develop continues with vigour and there is full ideas and drive practice commitment that this training will support the change. changes in practice that are required. IT build continues with further developments such as reporting tools, positive feedback from users of FLO continues.



Mandate Summary	RAG Outturn	RAG Month 2	RAG Month 6	RAG Month 9
24 Transition – Bright New Futures				
33 Adult Social Care ( &34)				

## 2 Capital Outturn

A summary of this year's capital schemes are shown below: -

Social Care & Health	Actual Spend @ Outturn £000's	Original Budget £000's	Slippage from 2014/15 £000's	Budget Virement or Revision £000's	Slippage to 2016/17 £000's	Total Approved Budget @ Outturn £000's	Actual Variance To Budget @ Outturn £,000's	Forecast Over / (Under) Outturn @ Month 9	Variance Since Month 9
Development Schemes under £250K	171	0	0	171	0	171	0	171	0
IT Schemes – Infrastructure/Hardware	135	0	35	100	0	135	0	135	0
Maintenance Schemes - Property	15	47	0	0	(30)	17	(2)	47	(30)
Grand Total SCH	321	47	35	271	(30)	323	(2)	353	(30)

Further details of all the schemes are contained in the appendix 4C.

APPENDIX (Links to Hub)

This page is intentionally left blank

# Children & Young People Select Committee Portfolio Position Statement Outturn (2015-16)

**APPENDIX 5** 

#### CYP DIRECTOR'S COMMENTARY

The Directorate's outturn position is an under spend of £87,000; this is an improvement of £226,000 compared to Quarter 3. Taking into account requests to and from reserves, the position adjusts to reflect an over spend of £24,000, therefore resulting in a positive variance of £115,000 compared to Quarter 3. Given the challenging budget settlement, this is a very pleasing result indeed. The youth service is a volatile area having been subject to a £200,000 savings mandate. The over spend for the youth service is £116,000, which is £5,000 more than anticipated at Quarter 3. It is pleasing to note that the Additional Learning Needs service is underspent by £298,000, again an improvement of £168,000 since Quarter 3, due to higher rates of recoupment and decreased costs of placements out of county.

#### SCH DIRECTOR'S COMMENTARY

The overall outturn position for the directorate is £1.2m after reserve funding adjustments, in line with our month 9 predictions.

In relation to Children's Services, after adjusting for the YOS budget overspend of £57K to be reserve funding, the amended outturn overspend is £1,431m, a relation to Children's Services, after adjusting for the YOS budget overspend of £57K to be reserve funding, the amended outturn overspend is £1,431m, a relation to Children's Services, after adjusting for the YOS budget overspend of £57K to be reserve funding, the amended outturn overspend is £1,431m, a relation to Children's Services, after adjusting for the YOS budget overspend of £57K to be reserve funding.

In January 2016, Cabinet approved a 3 year service and financial plan. A further £1 million for 2016/17 has been invested in children's services reflecting a 3 year programme to modernise the workforce, practice and commission. This was based on projected number of looked after children as at November 2015. Numbers within the looked after system have continued to rise to year end and the major contributor to the overspend position is the external placement budget of £1.038m. At the start of the year, stood at 106 but closed at 130, an increase of 24. A commissioning strategy (and workforce and practice improvement plans) will be brought forward to the next CYP Select Committee which will also update progress on the business cases approved In May 2015.

## 1 Revenue Outturn Forecast

# 1.1 The combined budget and outturn forecast for this portfolio is

Children & Young People Service Area	Budget @ Month 9	Budget Revision Virements £000's	Budget @ Outturn £000's	Actual Outturn £000's	Variance @ Outturn £000's	Variance @ Month 9 £000's	Variance @ Month 6 £000's	Variance @ Month 2 £000's	Actual Movement Months 9 to Outturn £000's
21st Century Schools	0	0	0	0		0	0	0	0
Individual School Budget	43,918	0	43,918	44,047	129	115	28	0	14
Resources	1,402	0	1,402	1,343	(59)	49	74	61	(109)
Standards	5,434	0	5,434	5,162	(272)	(136)	(42)	99	(136)
Youth	597	0	597	713	116	111	137	114	5
CYP Directorate	51,351	0	51,351	51,265	(86)	140	197	274	(226)
Children's Services	8,696	0	8,696	10,184	1,488	1,364	1,297	675	124
Total C&YP Select	60,047	0	60,047	61,449	1,402	1,504	1,494	949	(102)

The most significant over and underspends are

Children & Young People Service Area	Overspend £000's	Underspend £000's	Actual Movement Mth's 9 to Outturn (Positive)/ Negative £000's	Commentary on Outturn
STANDARDS				
Additional Learning Needs		298	(168)	The outturn position against the contingency budget equated to an overspend of £105k. This was £40k more than anticipated at month 9 due to the award of SAPRA funding to schools late in the Spring term. Additional savings of £140k for out of county placements and an increased level in recoupment income of £68k in comparison to month 9 explain the net positive variance of £168k.

Primary Breakfast Initiative Grant	57		2	Take up continues to increase and therefore resulting in additional staffing requirements.
Early Years		45	0	Reduced distribution of funding for non-maintained settings (as per month 9).
Collaborative Arrangements		43	(5)	Contributions to joint services part-refunded due to underspends by host LA's.
ALN Management	42		42	A restructure in ALN as per the report taken to Cabinet meeting on 26 <sup>th</sup> March 2016 has resulted in a cost to the directorate – a request to fund this from reserves has been agreed.
ISB				
U D	129		14	This includes an underspend against invest to redesign reserve funding of £49k - a request has been submitted to slip this funding into 16-17 to support the work that is ongoing. As it was assumed at month 9 that this reserve would be fully spent, the actual variance to outturn therefore equates to £63k. This is due to higher than anticipated legal (£8k), transport (£21k) and ICT (£34k) costs.
RESOURCES				
Support Services	83		14	Costs of health and safety assessments for pupils have resulted in an increased overspend in this area in comparison to the month 9 forecast. In addition, the final recovery board costs have resulted in a small further increase in the overspend reported at month 9.
Service Level Agreements		158	(148)	A request has been made to transfer £104k of the underspend for the sickness and maternity compensation schemes to a new reserve to safeguard against any potential overspends in future, given the volatility of the costs involved to the Authority. The costs of this premature retirement compensation are not known to the directorate until year end. Due to the nature of the remaining liability, it is likely that the cost will continue to reduce marginally on an annual basis.
YOUTH				
Community Education Youth General	116		5	Small negative variance to month 9 due to the further delay in commencement of ESF funded project. This has now begun in April 2016.

CHILDRENS SERVICES				
Fostering Allowances and Payments For Skills			Reflects financial support to the current number and age mix of children in foster care and skills payments to carers with SGO's	
Younger People's Accommodation		(72)	A vast amount of work has been undertaken in this budget over the past two years to deliver, at present, an underspend.	
Ty'r Enfys		(52)	0	This facility has remained closed for the entire year. In 2016/17 this budget has been used to deliver an alternative service.
Counsel Costs	111		93	Significant Barrister / Solicitor costs incurred that were unexpected within 2015-16 at M9
Therapeutic Service		(26)	2	Under spend due to part vacant Play Therapist post.
External Placements - LAC	- LAC 1,038 (56) Outturn a month 9.		Outturn activity resulted in 71 placements compared to 70 at month 9. We are seeing a full year effect of placements that only entered the system in the latter part of last year.	
External Placement - Non- LAC		(96)	0	This budget needs to be considered in conjunction with External Placements - LAC
SCYP - Placement &	150		28	Mainly due to use of agency staff
SCYP - Supporting Children & Young People	250		18	Use of agency staff and increased child transport costs
Disabled Children	84		(7)	Large part of overspend relates to the continued use of agency staff to cover sickness.
Other		18	64	See Appendices 5 and 6 for further detail
Totals	2,200	808	(102)	Net Total 1,402

Further analysis of the Service Areas contained within CYP Select can be found in Appendix 7 and Appendix 6 for Children's Services

#### 2 2015-16 Savings Progress

The target savings required during 2015-16 are outlined below.

Children & Young People's budgeted savings were £1,514,000 and at outturn £1,398,000 have been identified. Of the remaining savings £116,000 are deemed to be unachievable, which is an improvement on month 9 of £23,000.

Man. No.	Mandate Description	Target Savings £'s	Actual Savings Achieved £'s	Delayed Till 2016/17	Unachievable £'s	Actual Savings Variance Since Month 9 £'s
-	Children & Young People					
16 <b>ag</b>	Delegated Schools Budget	1,124,000	1,124,000	0	0	0
(D 18	School Library Service	20,000	20,000	0	0	0
<u>520</u>	School Music Service	50,000	50,000	0	0	0
<b>6</b> 35	CYP / Additional Needs / Mounton House	120,000	120,000	0	0	0
42	Youth Service	200,000	84,000	0	116,000	(23,000)
	TOTAL C&YP	1,514,000	1,398,000	0	116,000	(23,000)

2.1 Further analysis of the Savings mandates can be found in Appendix SM.

#### **Budget Mandates**

#### **Progress and Next Steps at Outturn**

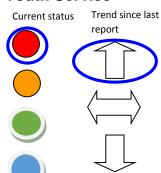
(including Recovery Plan actions agreed by Cabinet 2<sup>nd</sup> December 2015)

Mandate RAG	Outturn position	Next Steps	Туре	Year-end target	Achieved at outturn	Variance	Owner
Mandate 18 *  School library service - combine with general library - service  Original Trend since last report  Original Trend since last report	2014/15 mandate with 2015/16 savings* Savings achieved – mandate delivered	No next steps necessary	Income Savings Total	0 20,000 20,000	0 20,000 20,000	0 0 0	Sharon Randall - Smith

Mandate 20							
Current status  Trend since last report  Page 1111	Gwent Music is a joint service hosted by Newport. The plan is to refocus the service to make them more efficient and increase the value by:  Increase charging to parents per term to bring it in line with other LA's delivering the same service i.e Newport.  Introduce an instrument charge.  Not fill the vacant post.  Music access fund agreed as of 19th June by cabinet.  Access fund launched from September 2015 which has proved to be very successful and oversubscribed. Gwent Music are administering this on our behalf and dealing direct with schools.	To continue to work with Gwent music to develop the music provision for Monmouthshire schools in light of the reductions.  Gwent music have worked very successfully on income generation and very closely with Monmouthshire to achieve this.  Gwent music continues to work with MCC to ensure the finding is used to support the need.	Income Savings Total	0 50,000 50,000	0 50,000 50,000	0 0 0	Nicky Wellington
Transformation of ALN Trend since last report	We are undertaking a review of Additional Learning Needs. Its forms a 3 stage process.  Savings fully met for this year.  Stages 1 and 2 are complete.  The team have commenced consultation with families as part of the stage 3.	All timescales of delivery of the mandate to stay in line with the 'complete review' timetable.  All future stages of the ALN review will be monitored via the future mandates.	Income Savings Total	0 120,000 120,000	0 120,000 120,000	0 0 0	Sharon Randall- Smith

#### Mandate 42

#### **Youth Service**



Replace core funding with other income sources.

The Youth Service is exploring new ways of working. They are embracing this opportunity in an innovative way. Small groups are exploring ideas to generate income streams and savings whist ensuring quality service is maintained.

Sourced and secured ESF funding for pre and post 16 for a period of 3 years. 130k per year secured and runs an academic year so circa 70k will be in this financial year.

Secured 10k from Supporting People's Programme to assist with Post 16 support for 1 year

Community Kitchen in Abergavenny has been awarded 5 star rating by Environmental Health and is now operational. Taking bookings for buffets; children's parties and lunches for community members. The kitchen is going well and on average making an average of £100 per week.

Skate Park Shop in Abergavenny is near opening

Finalising details with Legal on contract with local business

Audit and accounts have been set up Marketing ready to go out. The shop is seasonal and a small amount of income was achieved for the financial year. The shop is currently closed.

Propel is steadily progressing Courses ready to advertise Staffing being trained currently to deliver

Wellbeing is steadily progressing Courses being written

Meet with SPP to finalise grant.
Case load young people to be supported. This has commenced and is currently supporting 18 young people.


Market and promote menus and packages available Community Kitchen opened September 2015.

Set income targets once steady business flow is established.
Shop to be operational by September 2015
Set income targets once steady business flow is established

Still awaiting for HUB section to promote courses
Meeting with staffing team to look at where time can be found in order to free staff up to deliver specialised courses and offer more packages to families and young people.

o and t	Income Savings Total	200,000 0 200,000	63,000 0 63,000	137,000 0 137,000	Tracey Thomas
ly e.					
s d					
on to					
up					

		Staff who have expertise in this area are finding it difficult to fit in this as well as working with young people on their case load as these are the priority.  £63k of the savings have been achieved, but the service reported an £137k overspend at month 6.	Courses have run and have been full and created good steady income stream.					
		Alternative Delivery Plan ( agreed by cabinet 2 <sup>nd</sup> Dec) – 60k achievable Combination of increase in Grant Income and savings on staff vacancies. £21k has been achieved on the alternative delivery plan as at outturn.	Amendment to delivery plan.	Total	137,000	21,000	116,000	
Ó	Page 113							



Mandate Summary	RAG Outturn	RAG Month 2	RAG Month 6	RAG Month 9
16 Schools Delegated budgets				
18 School Library Service				
20 Gwent Music				
35 Transformation of ALN				
42 Youth Service				

Each of the Authority's Schools is directly governed by a Board of Governors, which is responsible for managing the school's finances. However, the 3.1 Authority also holds a key responsibility for monitoring the overall financial performance of schools. Below is a table showing the outturn forecast Schools' balances position.

Draft Council Fund Outturn 2015/16- Schools Summary outturn position	(A) Opening Reserves (Surplus) / Deficit Position 2015/16 £'000	(B) Month 9 Draw on School Balances 2015-16	(C) Variance on Month 9 Reserve Draw	(D) Draw on School Balances @ Outturn	Forecasted Reserve Balances at 2015-16 Outturn (A+D)	Forecasted Reserve Balances @ Month 9	Forecasted Reserve Balances @ Month 6	Forecasted Reserve Balances @ Month 2
Clusters								
Abergavenny	(412)	46	(228)	(182)	(594)	(366)	(431)	(312)
Caldicot	(426)	112	(276)	(164)	(590)	(314)	(273)	(174)
Chepstow	98	80	40	120	218	178	161	143
Monmouth	(424)	137	(12)	125	(299)	(287)	(270)	(231)
Special	24	116	(31)	85	109	140	129	(4)
	(1,140)	491	(507)	(16)	(1,156)	(649)	(683)	(578)

- School balances at the beginning of the financial year amounted to £1,140,000. The Schools budgeted draw upon balances was £620,000 for 2015/16, however at outturn the actual position saw an increase in balances overall of £16,000, therefore leaving £1,156,000 as closing reserve balances.
- 3.1.3 Within these summary figures, of particular note, is the deficit reserve position forecasted for the Chepstow Cluster. Chepstow Comprehensive School have a recovery plan in place, however at outturn the result is an increase in the deficit for the school, as reported at month 9. This is due to the contribution to redundancy costs that the school has incurred and additional water rates. The recovery plan is currently being reviewed and given the predicted increase in number of pupils on roll this deficit will still be met over the duration of the plan.
- 3.1.4 Five schools exhibited a deficit position at the start of 2015/16; Llanvihangel Crucorney, Castle Park, Chepstow Comprehensive, Llandogo and Mounton House Special School. Of these five schools, the following three have seen an increase in their deficit at outturn and their balances are as follows: Chepstow School (£414,066) due to water charges and an increase in exam fees; Llanvihangel Crucorney (£23,605) as a result of having to employ an additional teacher due to increased pupil numbers; and Mounton House Special School (£154,854), due to significant staffing changes and

- a delay in grant funding through the ESF project. The other two schools have seen a decrease in their deficit balance. One additional school, Overmonnow Primary, is now also exhibiting a deficit (£19,101), taking the total number of schools in a deficit position to six at the end of 2015/16.
- 3.1.5. Schools balances are exhibiting a fluctuating trend with some schools showing a continuing reduction in schools balances which is of concern and others a more balanced trend.

Financial Year-end	Net level of School Balances
2011-12	(965)
2012-13	(1,240)
2013-14	(988)
2014-15	(1,140)
2015-16	(1,156)

- There has been a significant reliance on reserve balances to supplement school spending plans in the last 4 years across individual schools with a certain amount of replenishment. As a rough guide, prior to 2010, Welsh Government advocated that school balance levels equated to no more than £50,000 for a primary school and £100,000 for a secondary school. Members may wish to seek a comfort that balances aren't being used to subsidise and sustain core costs such as staffing.
- 3.1.7 Individual School Balances are available in Appendix 14 CYP School Select.

Page

#### **Capital Outturn Forecast**

The total Approved budget for Capital Schemes within the Children & Young People portfolio is £51,350,996 comprising an original budget of £43,100,948 together with authorised capital slippage from 2014/15 of £7,267,647 and virements or revisions of £961,552. The budget is separated under the following headings

CHILDREN & YOUNG PEOPLE	Actual Outturn £000's	Original Budget £000's	Slippage from 2014/15 £000's	Budget Virement or Revision £000's	Total Approved Budget @ Outturn £000's	Provisional Slippage carried Forward 2016/17 £000's	Adjusted Budget @ Outturn £'000's	Actual Variance To Budget @ Outturn £,000's	Forecast Over / (Under) Outturn @ Month 9 £000's	Variance Since Month 9
Development Schemes Over £250k	13	0	19	(6)	13	0	13	0	0	0
ICT Infrastructure and Hardware	59	0	0	806	806	(827)	(21)	80	0	80
Education Strategic Review	10,134	42,247	6,917	0	49,165	(38,895)	10,270	(137)	(110)	(27)
maintenance Schemes Property	1,071	854	331	161	1,346	(9)	1,337	(266)	0	(266)
⊕rand Total	11,276	43,101	7,268	962	51,330	(39,731)	11,599	(323)	(110)	(213)

 $\exists$ 

Further details of all the schemes are contained in the appendix 5C.

**APPENDIX (links to Hub)** 

This page is intentionally left blank

# Monmouthshire's Scrutiny Forward Work Programme 2016

Meeting Date	Subject	Purpose of Scrutiny	Responsibility	Type of Scrutiny	
Special Joint Select with Adults Select	Social Services Annual Report	To review the performance of the directorate through scrutiny of the Chief Officer's Annual Report (CYP Members invited)	Claire Marchant	Performance Monitoring	
20th June 2016 at 2pm  Safeguarding - year performance 2015/2  21st June 2016  Citizens Advice Bure		<ul> <li>Sign off end of year performance 2015/16</li> <li>To present a new way forward on safeguarding - a strategy for safeguarding underpinned by a programme of activities and a measures scorecard</li> <li>To change the representation and terms of reference of the whole authority safeguarding group</li> </ul>	Teresa Norris / Whole Authority Safeguarding Coordinating Group	Performance Monitoring	
21 <sup>st</sup> June 2016	Citizens Advice Bureau	To present the 'Better Advice Better Lives' report on Council Tax and Housing Benefit, explaining the implications for Monmouthshire.	Citizens Advice Bureau	Policy Development	
	Joint Housing Solutions Service Pilot	Joint evaluation of the service.	Ian Bakewell	Performance Monitoring	
	Revenue and Capital Outturn report	To review the financial situation for the directorate, identifying trends, risks and issues on the horizon with overspends/underspends).	Mark Howcroft	Budget Monitoring	
12 <sup>th</sup> July 2016	CSSIW Domiciliary Care Report	To consider the report and findings of the inspectors on the Domiciliary Care Service.  Link with the Turning the World Upside Down Project on Domiciliary Care.	CSSIW Claire Marchant	Performance Monitoring	

Agenda Item

# Monmouthshire's Scrutiny Forward Work Programme 2016

Adults Select Committee							
Meeting Date	Subject	Purpose of Scrutiny	Responsibility	Type of Scrutiny			
	<b>GWICES</b>	Monitoring of the Gwent Wide Integrated Community Equipment Service (GWICES), which provides equipment to promote independent living.	Julie Boothroyd Tyrone Stokes	Performance Monitoring			
	Performance Reporting	Year-end Performance Reporting together with Outcome Agreements and Improvement Plan	Matthew Gatehouse	Performance Monitoring			
20 <sup>th</sup> Sep 2016	TBC						
8 <sup>th</sup> Nov 2016	TBC						
13 <sup>th</sup> Dec 2016	TBC						
24 <sup>th</sup> Jan 2017	TBC						
28 <sup>th</sup> Feb 2017	TBC						
25 <sup>th</sup> Apr 2017	Supporting People						
	Community Coordination						
	Disabled Facilities Grants						

#### Future Work Programme items:

- \* Alternative Service Delivery Model Joint Select Meeting approx. mid June 2016.
- \* Continuing Health Care Topic Suggested by Member of Public meeting to be held with Chair and Public
- \* ABUHB ~ the role of the Health Board's Public Health and Partnerships Committee in relation to health improvement.

# Monmouthshire's Scrutiny Forward Work Programme 2016

- \* Stroke Redesign ~ ongoing scrutiny of implementation with ABUHB.
- \* End of Life Care and Dying Matters ~ with ABUHB.
- \* Social Services Act post implementation, no later than Jan 2017. Prison dimension to return.

This page is intentionally left blank